

#### AGENDA BOARD OF SUPERVISORS AD HOC EMERGENCY MEDICAL SERVICES COMMITTEE COUNTY OF MONO STATE OF CALIFORNIA

90 West Granite Ave, June Lake, CA 93529

#### July 2, 2015

**NOTE:** In compliance with the Americans with Disabilities Act if you need special assistance to participate in this meeting, please contact the Clerk of the Board at (760) 932-5534. Notification 48 hours prior to the meeting will enable the County to make reasonable arrangements to ensure accessibility to this meeting (See 42 USCS 12132, 28CFR 35.130).

Full agenda packets are available for the public to review in the Office of the Clerk of the Board (Annex I - 74 North School Street, Bridgeport, CA 93517), and in the County Offices located in Minaret Mall, 2nd Floor (437 Old Mammoth Road, Mammoth Lakes CA 93546). Any writing distributed less than 72 hours prior to the meeting will be available for public inspection in the Office of the Clerk of the Board (Annex I - 74 North School Street, Bridgeport, CA 93517). **ON THE WEB**: You can view the upcoming agenda at www.monocounty.ca.gov . If you would like to receive an automatic copy of this agenda by email, please send your request to Bob Musil, Clerk of the Board: bmusil@mono.ca.gov .

#### 1:00 PM Call meeting to Order

Pledge of Allegiance

#### 1. OPPORTUNITY FOR THE PUBLIC TO ADDRESS THE BOARD

on items of public interest that are within the subject matter jurisdiction of the Board. (Speakers may be limited in speaking time dependent upon the press of business and number of persons wishing to address the Board.)

#### 2. AGENDA ITEMS

#### A. Meeting Minutes

Approve minutes of the EMS Ad Hoc Committee Meeting held on June 4, 2015.

#### B. Review of Call Data

Departments: Clerk of the Board

Review of call data by station, call type, and disposition. Any additional information or attachments will be distributed at the meeting.

#### Recommended Action: None.

#### C. Billing Review and Performance

Departments: Clerk of the Board

Billing review and performance. Any additional information or attachments will be distributed at the meeting.

Recommended Action: None.

D. Medi Cal Billing Information

Departments: Clerk of the Board

Medi Cal billing information. Any additional information or attachments will be distributed at the meeting.

Recommended Action: None.

#### E. Ground Emergency Medical Transport (GEMT)

Departments: Clerk of the Board 20 minutes

20 minutes

(Ray Ramirez) - Presentation on Ground Emergency Medical Transport (GEMT) supplemental reimbursement overview. Ray Ramirez is the Ontario Fire Department Deputy Chief of EMS and Technical Services. Any additional information or attachments will be distributed at the meeting.

#### Recommended Action: None.

#### F. Proposed Budget for 2015/2016

Departments: Clerk of the Board

A review of the proposed EMS budget for 2015/2016. Any additional information or attachments will be distributed at the meeting.

#### Recommended Action: None.

#### G. Establish True Cost of Current Program

Departments: Clerk of the Board

Establish the true cost of the current program and future sustainability. Any additional information or attachments will be distributed at the meeting.

#### Recommended Action: None.

ADJOURN



OFFICE OF THE CLERK OF THE BOARD OF SUPERVISORS

EMS AD HOC AGENDA REQUEST

Print

MEETING DATEJuly 2, 2015DEPARTMENTADDITIONAL<br/>DEPARTMENTS--TIME REQUIRED-PERSONS<br/>APPEARING<br/>BEFORE THE<br/>BOARD

#### AGENDA DESCRIPTION:

(A brief general description of what the Board will hear, discuss, consider, or act upon)

Approve minutes of the EMS Ad Hoc Committee Meeting held on June 4, 2015.

#### **RECOMMENDED ACTION:**

#### **FISCAL IMPACT:**

#### CONTACT NAME: Helen Nunn

PHONE/EMAIL: x5534 / hnunn@mono.ca.gov

SUBMIT THE ORIGINAL DOCUMENT WITH ATTACHMENTS TO THE OFFICE OF THE COUNTY ADMINISTRATOR **PRIOR TO 5:00 P.M. ON THE FRIDAY** 32 DAYS PRECEDING THE BOARD MEETING **SEND COPIES TO:** 

#### MINUTE ORDER REQUESTED:

🔲 YES 🗹 NO

#### **ATTACHMENTS:**

#### Click to download

Draft Minutes 06-04-2015

#### History

Time	Who	Approval
6/24/2015 8:57 AM	County Administrative Office	Yes
6/22/2015 1:45 PM	County Counsel	Yes
6/17/2015 10:18 AM	Finance	Yes



#### DRAFT MEETING MINUTES BOARD OF SUPERVISORS AD HOC EMERGENCY MEDICAL SERVICES COMMITTEE COUNTY OF MONO STATE OF CALIFORNIA

90 West Granite Ave, June Lake, CA 93529

#### June 4, 2015

\*These minutes are meant as a summary only. A copy of the Audio file is available in the Clerk's office upon request\*

Flash Drive	ON PORTABLE RECORDER
Minute Orders	EMS15-01 –

1:02 PM Meeting called to Order by Supervisor Fesko.

Members present: Chapman, Copeland, Fesko, Frievalt, Geary, Johnson, Mitchell, Robbins, Rooks, Sachs, Salcido, Stump. Members absent: Lockhart (attended by telephone but not present).

Adjourn: 3:58 p.m.

Pledge of Allegiance led by Supervisor Fesko.

#### 1. OPPORTUNITY FOR THE PUBLIC TO ADDRESS THE BOARD

No one spoke.

#### 2. AGENDA ITEMS

A. Approval of Minutes

Departments: Clerk of the Board

Approve minutes of the EMS Ad Hoc Committee Meeting held on May 21, 2015. Geary moved; Copeland seconded Vote: 12 yes; 0 no <u>EMS15-01</u>

#### B. <u>Historical Perspective</u>

#### Departments: EMS

Bob Rooks presented a Power Point Presentation on the History of the program, past and present. This presentation, in PDF format, is available on the County website under Additional Documents.

General discussion included the wisdom of obtaining the old report on the EMS program from Abaris from 1992.

#### Supervisor Fesko:

• He appreciates Bob's effort and research.

#### Recommended Action: None.

#### C. Finances

#### Departments: Finance

Presentation by Leslie Chapman regarding EMS Finances. The spreadsheets presented to the committee are available on the County website under Additional Documents.

#### Leslie Chapman:

- Total revenues to the program are a little over \$1 million per year. This is a 5 year average, and some things need to be smoothed out. Benchmark to see percentage of expenditures.
- Next section is salaries and benefits, which are 90% of the program costs.
- Services and supplies are about 10% of the program. Previously, contract services, professional and specialty services was Whittman, that's why we are seeing a drastic drop. The change was negotiated to save the program some money by bringing billing in-house.
- Motor pool buys the ambulances, then charge a per mile fee to the program.
- Prop 172 13/14 fiscal year, this is safety money to allocate at discretion of BOS. Fire districts get \$125k, paramedics get 25% of what's left.
- A87 is distribution of all county costs. Decision made in 13/14, theory was whether we have this department or not, these costs continue. It is not saving the county money by putting it away. Contributions to non-profits go to fire districts.
- Numbers are actuals. Net program contribution 2.5 m from general fund.
- The percentage of billed versus received billings is about 30%; non-reimbursed funds at about 70%.

#### Supervisor Stump:

• Prop 172 money is not program revenue. When money was pulled from Safety, the DA, etc, it also meant that those programs are no longer.

#### **Stacey Simon:**

• We've been in court twice recently on collections, lots of staff time related to

#### Note

These draft meeting minutes have not yet been approved by the Mono County EMS Ad Hoc Committee

Medicare billing, etc. Someone who should have been paying was fighting the bills.

#### **Rick Johnson:**

• It is highly unlikely that receivables will increase; they are likely to decrease in the future due to managed care and the affordable care act.

#### Recommended Action: None.

#### D. Report to the EMS Ad Hoc Committee

Presentation by Dr. Rick Johnson regarding an overview of Mono County EMS system structure and comparison to other counties with populations of less than 40,000.

#### **Rick Johnson:**

- Created a broad stroke picture of other counties with less than 40,000 people. Major points of the report:
- Dispersed populations, large visitor problems, either visiting or driving through.
- These systems are constantly evolving, there is no one system that fits every county. There are examples of 3-4 EMS systems that run under hospitals. Estimated that 10% of hospitals will close in California in the next few years.
- There is no other system under law enforcement; EMS has a natural affinity with fire.
- One thing that makes a system successful is infrastructure and passionate leadership from the top down. He stressed the importance of volunteers, passionate, local, leadership, and the ownership of the community of their local volunteer Fire Department. They all struggle with recruitment and retention.
- EMD, trained dispatchers are labor intensive with ongoing training, and are very costly personnel wise.
- ALS vs. BLS; paramedics have 5 times the training of an EMT. Most small departments stay with personnel at the EMT level.
- Mono County can't sustain a day to day system; also can't sustain a system built for 20 emergency victims at a time.
- Most of the systems are BLS systems. Based in population centers. Outside of population centers you don't find ALS care unless its by mutual aid.
- Parcel taxes might be an option but most of our calls (60-70%) are from visitors.
- The key to survival in rural communities has to be citizen responses, not response time from EMTs.
- Only Trinity Co and Alpine Co have impacts to general fund.

#### **Bob Rooks:**

• We should establish what level of service we're comfortable with in each area, and find out what the county can contribute. We should fashion the need around what each community wants, then give the rest of the need to the community to fulfill.

#### Recommended Action: None.

E. <u>Performance Data</u>

#### Departments: EMS

(Mike Geary) - Presentation by Mike Geary regarding Performance Data. These charts are available on the County website under Additional Documents.

#### Recommended Action: None.

General Discussion:

#### Supervisor Fesko:

• Where do we go from here? What does the committee need answered? **Frank Frievalt:** 

- Wants targets on future meetings. He believes we've established that the current process is financially unacceptable.
- He thinks the decisions the Board previously made are out of the scope of this committee. The committee's deliverable is to come back with something that is actionable by meeting 12.

#### Leslie Chapman:

• She thinks the current system is broken, and needs to be redone.

#### Jack Copeland:

• The current system is unsustainable. He wants to know what, where and how are services going to be cut.

#### Lynda Salcido:

• These issues were brought to the Board, and one of the options was cutting services. The public went nuts, and the Board chose rather to subsidize services.

#### Supervisor Stump:

• He invites all to the upcoming Board budget hearings. He brought up issues the County is currently facing, including potential road fund cuts of up to \$600,000; PERS unfunded liabilities of \$550,000. In addition, the State takes 20% of gross property taxes, plus the County has other built in costs.

#### ADJOURN

#### ATTEST

TIMOTHY E. FESKO CHAIRMAN

HELEN NUNN SR. DEPUTY CLERK OF THE BOARD

OFFICE OF THE CLERK OF THE BOARD OF SUPERVISORS

EMS AD HOC AGENDA REQUEST

Print

MEETING DATE	July 2, 2015	DEPARTMENT
ADDITIONAL DEPARTMENTS		
TIME REQUIRED		PERSONS
SUBJECT	Review of Call Data	APPEARING BEFORE THE BOARD

#### AGENDA DESCRIPTION:

(A brief general description of what the Board will hear, discuss, consider, or act upon)

Review of call data by station, call type, and disposition. Any additional information or attachments will be distributed at the meeting.

#### **RECOMMENDED ACTION:**

None.

#### FISCAL IMPACT:

#### CONTACT NAME: Helen Nunn

PHONE/EMAIL: x5534 / hnunn@mono.ca.gov

SUBMIT THE ORIGINAL DOCUMENT WITH ATTACHMENTS TO THE OFFICE OF THE COUNTY ADMINISTRATOR **PRIOR TO 5:00 P.M. ON THE FRIDAY** 32 DAYS PRECEDING THE BOARD MEETING **SEND COPIES TO:** 

#### MINUTE ORDER REQUESTED:

🔲 YES 🗹 NO

#### ATTACHMENTS:

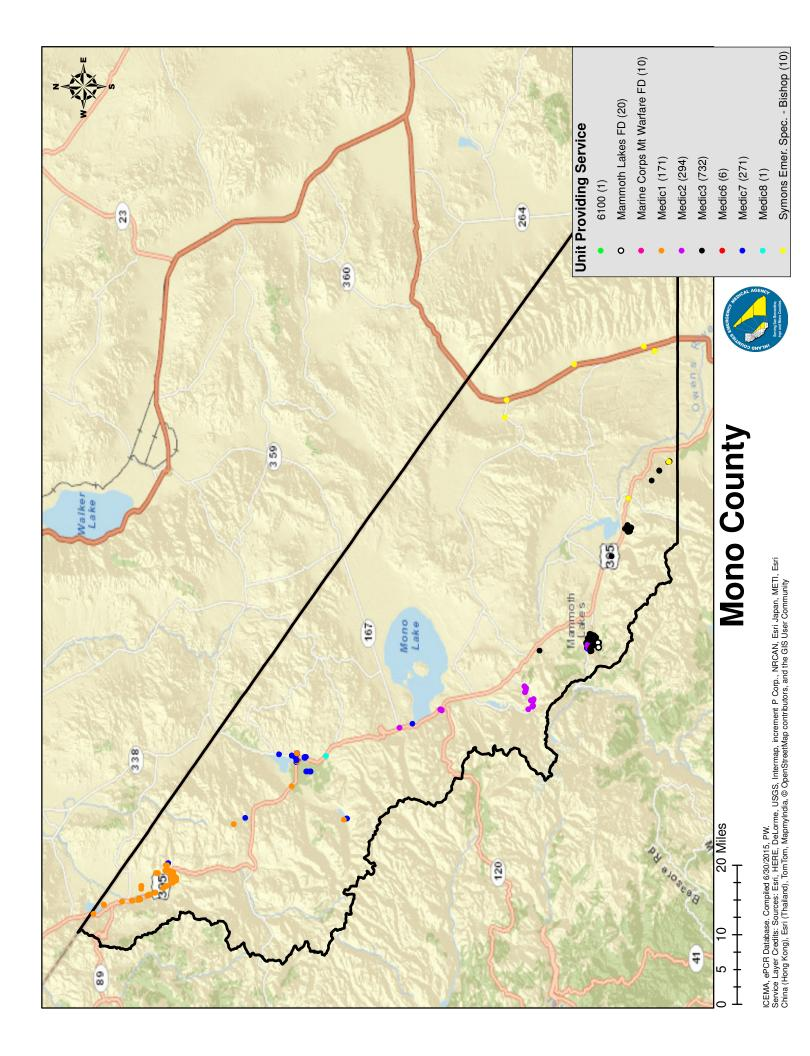
#### Click to download

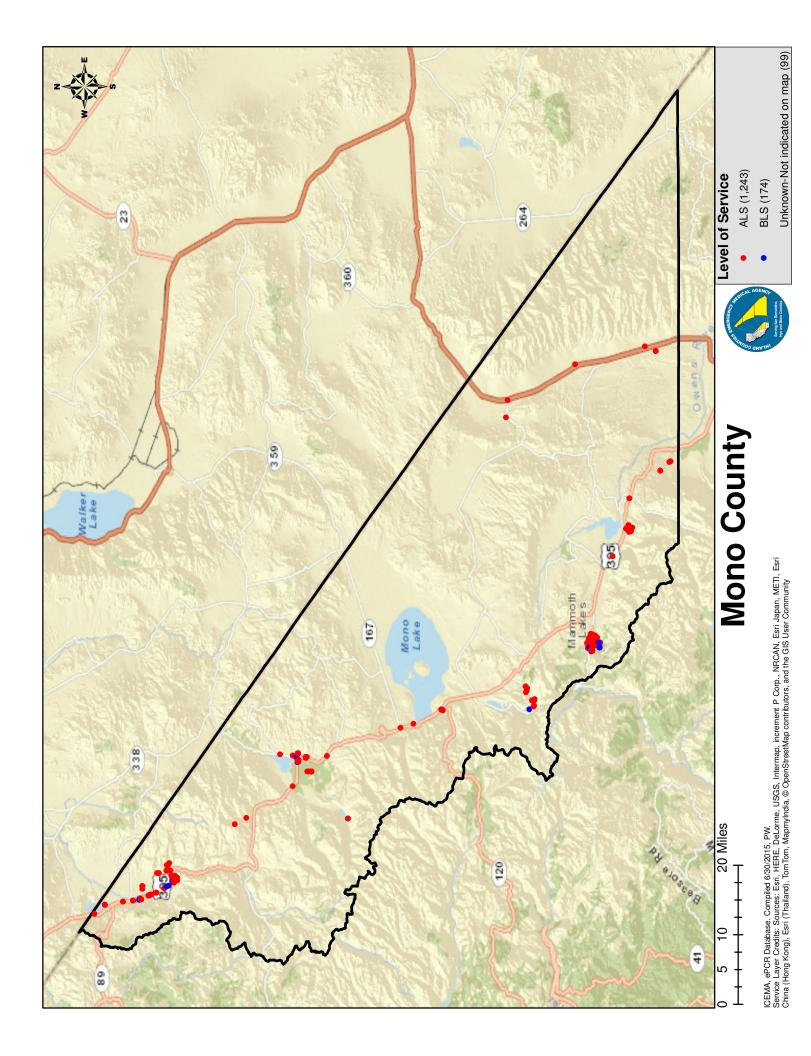
No Attachments Available

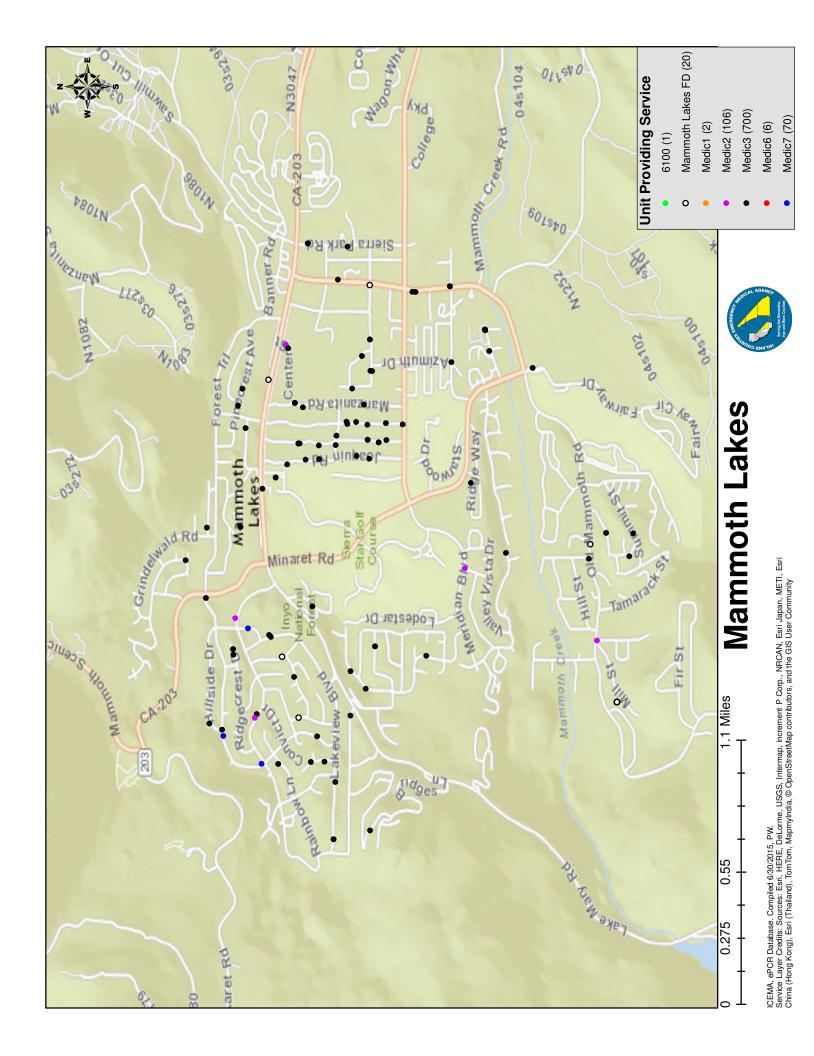
History		
Time	Who	Approval
6/26/2015 10:16 AM	County Administrative Office	Yes
6/26/2015 3:43 PM	County Counsel	Yes
6/26/2015 10:50 AM	Finance	Yes

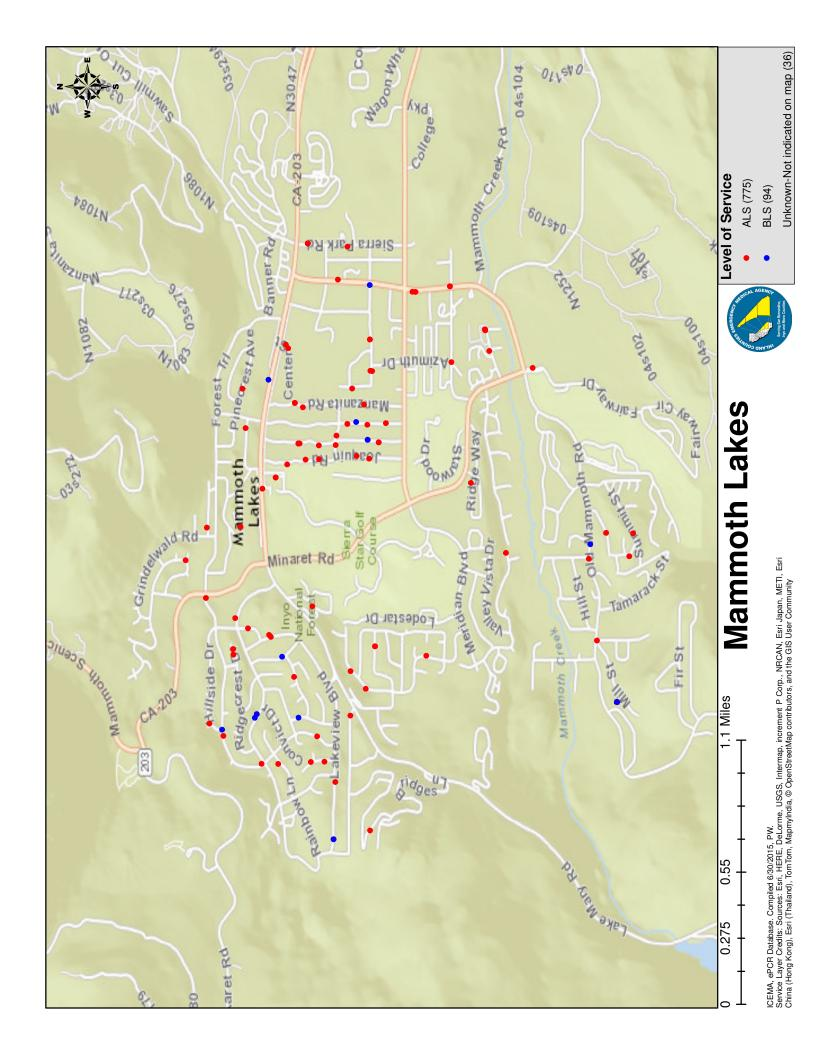
## July 2, 2015 Regular Meeting Ad Hoc EMS Committee Item #2b

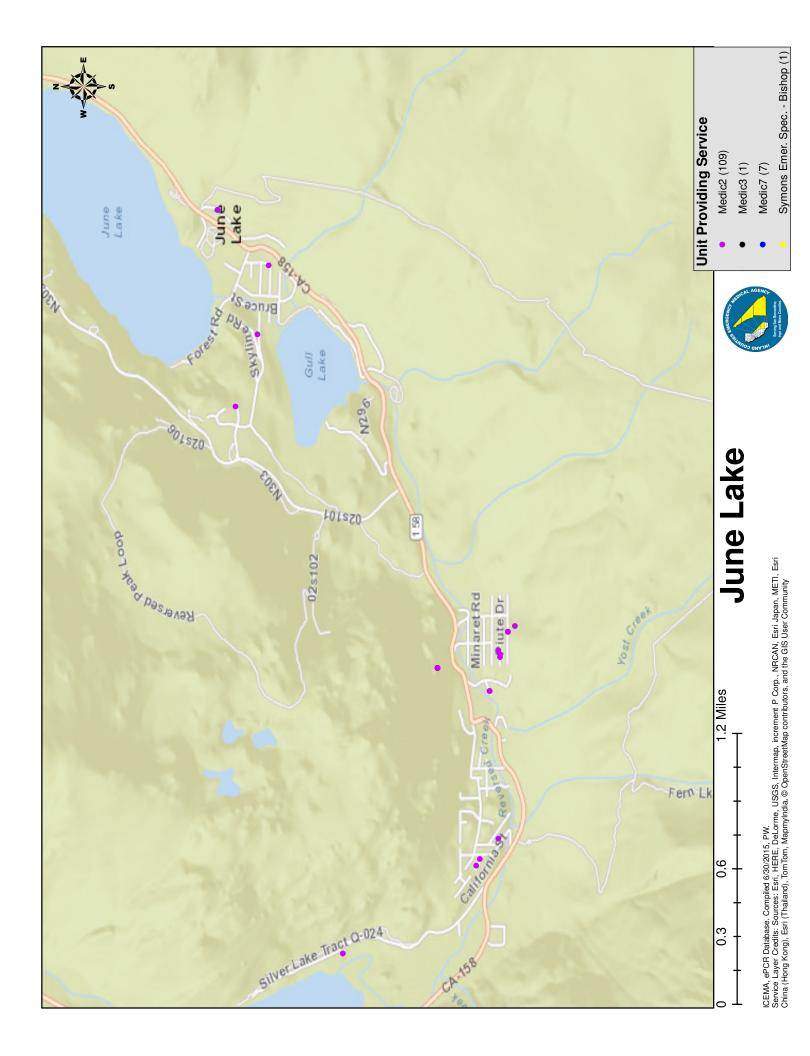
## Dr. Rick Johnson Call Data

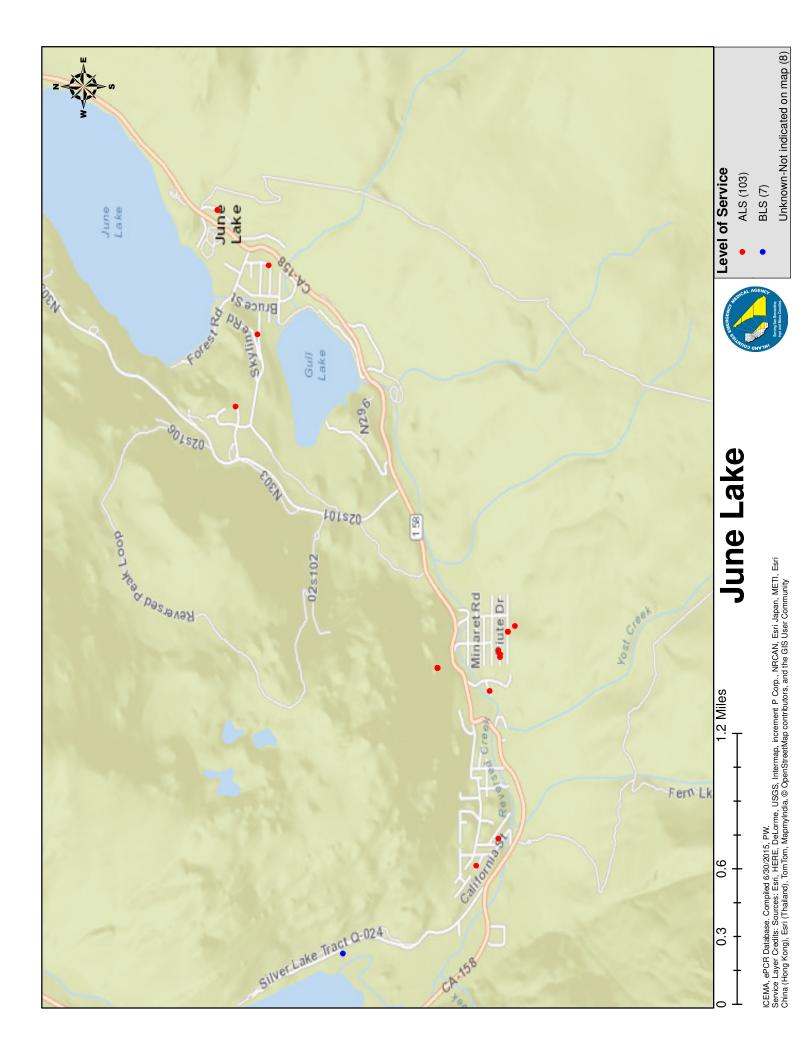


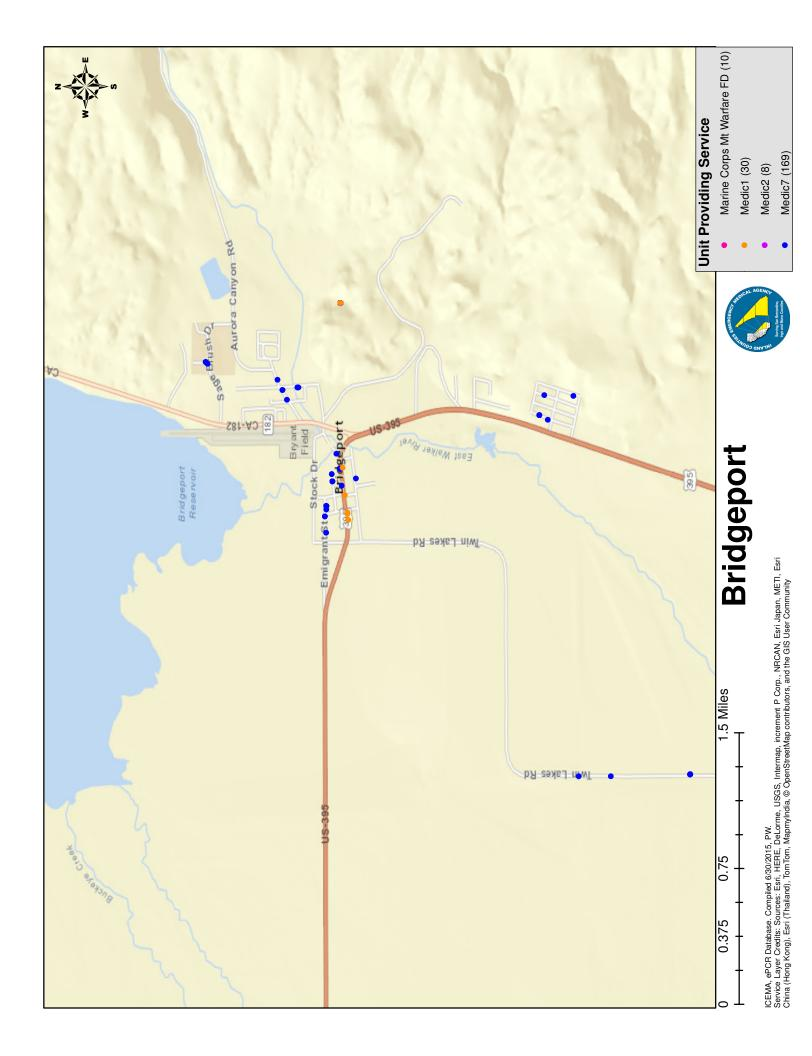


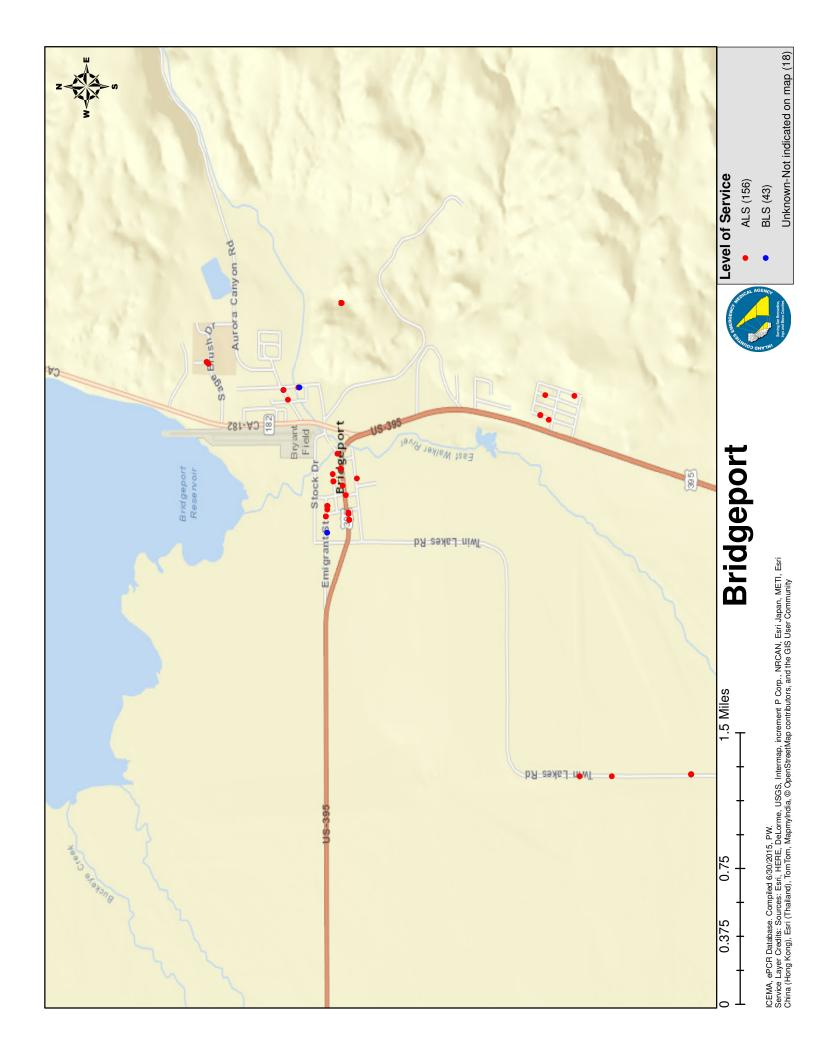


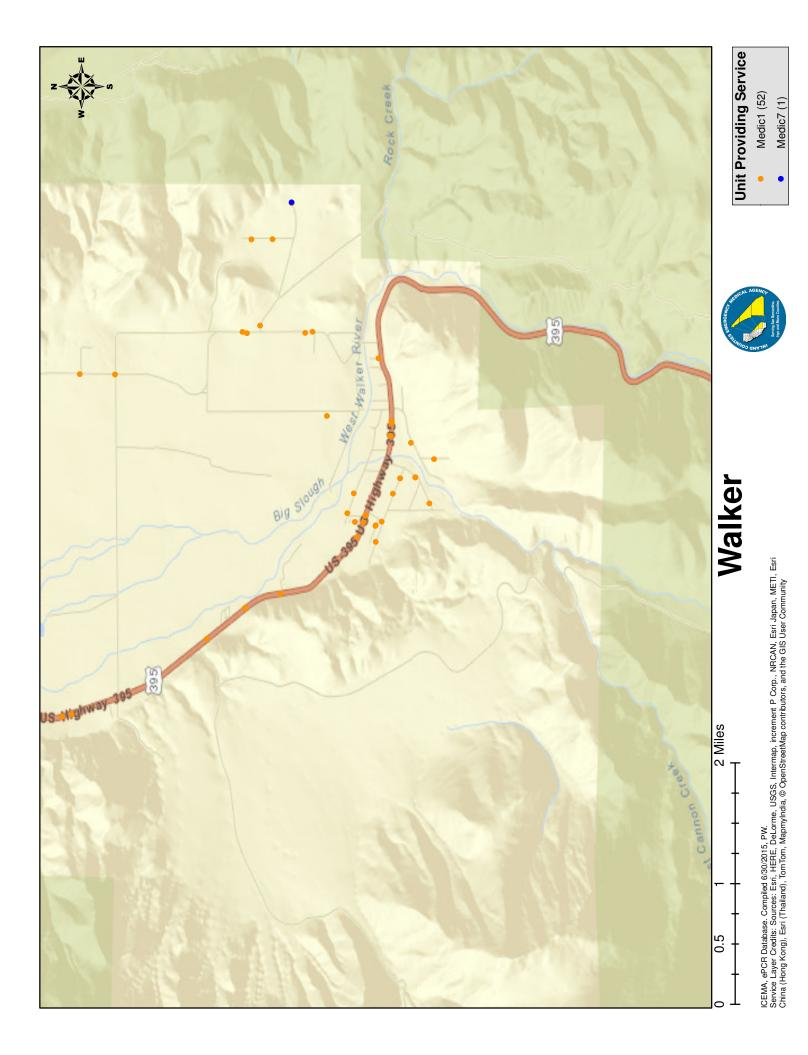


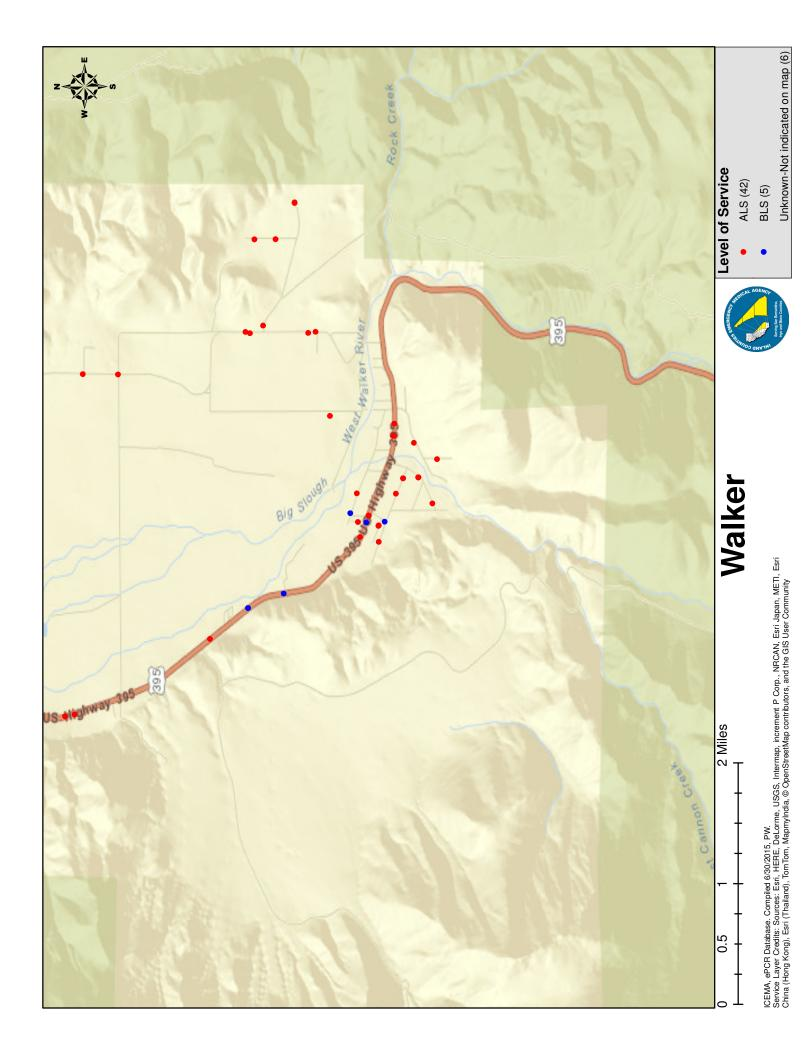












#### Mono County Paramedic Ambulance 911 Responses and Transports Reported January 2014 - December 2014

Response Summary

	Month	Re	esponse	es
Month	January		159	
	February		137	
	March		115	
	April		95	
	May		103	
	June		130	
	July		158	
	August		151	
	September October		103 64	
	November		81	
	December		183	
	Total		1,479	
	Patients per Response	Re	sponse	96
Patients	None		1	
per	Single		1447	
Response	Multiple		31	
	Unknown Patients per Response		0	
	Total		1,479	
	Disposition	Pr	sponse	26
Disposition		116	102	-9
rapoanion	Dead at Scene	-	15	
	No Patient Found		26	
	No Treatment Required		48	
	Patient Refused Care		389	
	Standby; No Contact; Amb. Assist		14	
	Treated, Transported by Ground		884	
	Treated, Transported by Air		0	
	Unable to Locate Patient/Scene		1	
	Unknown Disposition		0	
	Total		1,479	
	Response Time	Count	%	Cum %
Boonopoo	1-3	338	23%	24.6%
Response				
Time	4-6	332	22%	48.8%
(minutes)	7-9	240	16%	66.3%
	10-12	183	12%	79.6%
	13-15	90	6%	86.2%
	16-19	50	4%	00.00/
		56		90.2%
	20-29			90.2%
	20-29	96	6%	97.2%
	30-39	96 24	6% 2%	97.2% 99.0%
	30-39 40-49	96 24 8	6% 2% 1%	97.2% 99.0% 99.6%
	30-39 40-49 50-59	96 24 8 1	6% 2% 1% 0%	97.2% 99.0% 99.6% 99.6%
	30-39 40-49	96 24 8	6% 2% 1%	97.2% 99.0% 99.6% 99.6%
	30-39 40-49 50-59	96 24 8 1	6% 2% 1% 0%	97.2% 99.0% 99.6% 99.6%
	30-39 40-49 50-59 60-79	96 24 8 1 5	6% 2% 1% 0% 0%	97.2% 99.0% 99.6% 99.6%
	30-39 40-49 50-59 60-79 80-99 >99	96 24 8 1 5 0 0	6% 2% 1% 0% 0% 0%	97.2% 99.0% 99.6% 99.6%
	30-39 40-49 50-59 60-79 80-99 >99 Cancelled Call	96 24 8 1 5 0 0 0 102	6% 2% 1% 0% 0% 0% 0%	97.2% 99.0% 99.6% 99.6%
	30-39 40-49 50-59 60-79 80-99 >99 Cancelled Call Data Error	96 24 8 1 5 0 0 102 2	6% 2% 1% 0% 0% 0% 7% 0%	97.2% 99.0% 99.6% 99.6%
	30-39 40-49 50-59 60-79 80-99 >99 Cancelled Call Data Error Unknown Response Time	96 24 8 1 5 0 0 102 2 2 2	6% 2% 1% 0% 0% 0% 7% 0%	97.2% 99.0% 99.6% 99.6%
	30-39 40-49 50-59 60-79 80-99 >99 Cancelled Call Data Error Unknown Response Time Transfer	96 24 8 1 5 0 0 102 2 2 2 2 0 0	6% 2% 1% 0% 0% 0% 7% 0%	97.2% 99.0% 99.6% 99.6%
	30-39 40-49 50-59 60-79 80-99 >99 Cancelled Call Data Error Unknown Response Time	96 24 8 1 5 0 0 102 2 2 2	6% 2% 1% 0% 0% 0% 7% 0%	97.2% 99.0% 99.6% 99.6%
	30-39 40-49 50-59 60-79 80-99 >99 Cancelled Call Data Error Unknown Response Time Transfer Total	96 24 8 1 5 0 0 102 2 2 2 2 0 1,479	6% 2% 1% 0% 0% 0% 7% 0%	97.2% 99.0% 99.6% 99.6% 100.0%
	30-39 40-49 50-59 60-79 80-99 >99 Cancelled Call Data Error Unknown Response Time Transfer Total Unit 6100	96 24 8 1 5 0 0 102 2 2 2 2 0 1,479	6% 2% 1% 0% 0% 0% 0% 0% 0%	97.2% 99.0% 99.6% 99.6% 100.0%
Responses by Unit	30-39 40-49 50-59 60-79 80-99 >99 Cancelled Call Data Error Unknown Response Time Transfer Total Unit 6100 Medic1	96 24 8 1 5 0 0 102 2 2 2 2 0 1,479	6% 2% 1% 0% 0% 0% 0% 0% 0% 0% 0% 0%	97.2% 99.0% 99.6% 99.6% 100.0%
	30-39 40-49 50-59 60-79 80-99 >99 Cancelled Call Data Error Unknown Response Time Transfer Total Unit 6100 Medic1 Medic2	96 24 8 1 5 0 0 102 2 2 2 2 0 1,479	6% 2% 1% 0% 0% 0% 0% 0% 0% 0% 0% 0%	97.2% 99.0% 99.6% 99.6% 100.0%
	30-39 40-49 50-59 60-79 80-99 >99 Cancelled Call Data Error Unknown Response Time Transfer Total Unit 6100 Medic1 Medic2 Medic3	96 24 8 1 5 0 0 102 2 2 2 2 0 1,479	6% 2% 1% 0% 0% 0% 0% 0% 0% 0% 0% 0% 171 294 735	97.2% 99.0% 99.6% 99.6% 100.0%
	30-39 40-49 50-59 60-79 80-99 >99 Cancelled Call Data Error Unknown Response Time Transfer Total Unit 6100 Medic1 Medic2 Medic3 Medic6	96 24 8 1 5 0 0 102 2 2 2 2 0 1,479	6% 2% 1% 0% 0% 0% 0% 0% 0% 0% 0% 0% 0% 0% 0% 5% 5% 5% 5% 5% 5% 5% 5% 5% 5% 5% 5% 5%	97.2% 99.0% 99.6% 99.6% 100.0%
	30-39 40-49 50-59 60-79 80-99 >99 Cancelled Call Data Error Unknown Response Time Transfer Total Unit 6100 Medic1 Medic2 Medic3 Medic6 Medic7	96 24 8 1 5 0 0 102 2 2 2 2 0 1,479	6% 2% 1% 0% 0% 0% 0% 0% 0% 0% 0% 0% 0% 0% 275 56 271	97.2% 99.0% 99.6% 99.6% 100.0%
	30-39 40-49 50-59 60-79 80-99 >99 Cancelled Call Data Error Unknown Response Time Transfer Total Unit 6100 Medic1 Medic2 Medic3 Medic6 Medic7 Medic8	96 24 8 1 5 0 0 102 2 2 2 2 0 1,479	6% 2% 1% 0% 0% 0% 0% 0% 0% 0% 0% 0% 0% 0% 275 5 6 271 1	97.2% 99.0% 99.6% 99.6% 100.0%
Responses by Unit	30-39 40-49 50-59 60-79 80-99 >99 Cancelled Call Data Error Unknown Response Time Transfer Total Unit 6100 Medic1 Medic2 Medic3 Medic6 Medic7	96 24 8 1 5 0 0 102 2 2 2 2 0 1,479	6% 2% 1% 0% 0% 0% 0% 0% 0% 0% 0% 0% 0% 0% 275 56 271	97.2% 99.0% 99.6% 99.6% 100.0%

#### Patient Summary

Condor	Patients
	347
	537
	0
	884
	1
· · · · · · · · · · · · · · · · · · ·	
Age Group	Patients
	22
	67
	157
	91
	103
	130
	111
>74	98
Unknown Age	0
Total	884
0.1	
	Patients
	6 53
	13
	1
	273
	20
Respiratory	28
Transfer	0
Trauma	463
17 202 20	
No Medical Complaint	7
No Medical Complaint Not Applicable-Other	7
No Medical Complaint	
No Medical Complaint Not Applicable-Other Unknown Category	7
No Medical Complaint Not Applicable-Other Unknown Category Total Mechanism of Injury	7 13 884 Patients
No Medical Complaint Not Applicable-Other Unknown Category Total Mechanism of Injury Assault	7 13 884 Patients 11
No Medical Complaint Not Applicable-Other Unknown Category Total Mechanism of Injury Assault ATV Rider	7 13 884 Patients 11 3
No Medical Complaint Not Applicable-Other Unknown Category Total Mechanism of Injury Assault ATV Rider Bicycle Accident	7 13 884 Patients 11 3 35
No Medical Complaint Not Applicable-Other Unknown Category Total Mechanism of Injury Assault ATV Rider Bicycle Accident Bites	7 13 884 Patients 11 3 35 35 3
No Medical Complaint Not Applicable-Other Unknown Category Total Mechanism of Injury Assault ATV Rider Bicycle Accident Bites Chemical Poisoning	7 13 884 Patients 11 3 35 35 3 1
No Medical Complaint Not Applicable-Other Unknown Category Total Mechanism of Injury Assault ATV Rider Bicycle Accident Bites Chemical Poisoning Cut/Pierce	7 13 884 Patients 11 3 35 35 3 1 1 4
No Medical Complaint Not Applicable-Other Unknown Category Total Mechanism of Injury Assault ATV Rider Bicycle Accident Bites Chemical Poisoning Cut/Pierce Explosion Falls: 0 to 15 feet	7         13           13         884           Patients         11           3         35           3         1           4         1           70         70
No Medical Complaint Not Applicable-Other Unknown Category Total  Mechanism of Injury Assault ATV Rider Bicycle Accident Bites Chemical Poisoning Cut/Pierce Explosion Falls: 0 to 15 feet Falls: 15 feet and greater	7           13           884           Patients           11           3           35           3           1           4           70           3
No Medical Complaint Not Applicable-Other Unknown Category Total  Mechanism of Injury Assault ATV Rider Bicycle Accident Bites Chemical Poisoning Cut/Pierce Explosion Falls: 0 to 15 feet Falls: 15 feet and greater Falls: Height Unknown	7           13           884           Patients           11           3           35           3           1           4           1           70           3           108
No Medical Complaint Not Applicable-Other Unknown Category <b>Total</b> Mechanism of Injury Assault ATV Rider Bicycle Accident Bites Chemical Poisoning Cut/Pierce Explosion Falls: 0 to 15 feet Falls: 15 feet and greater Falls: Height Unknown Fire and Flames	7         13           884         884           Patients         11           3         35           3         1           4         1           70         3           108         2
No Medical Complaint Not Applicable-Other Unknown Category <b>Total</b> Mechanism of Injury Assault ATV Rider Bicycle Accident Bites Chemical Poisoning Cut/Pierce Explosion Falls: 0 to 15 feet Falls: 15 feet and greater Falls: 15 feet and greater Falls: Height Unknown Fire and Flames Machinery Accidents	7           13           884           Patients           11           3           35           3           1           4           1           70           3           108           2           2
No Medical Complaint Not Applicable-Other Unknown Category <b>Total</b> Mechanism of Injury Assault ATV Rider Bicycle Accident Bites Chemical Poisoning Cut/Pierce Explosion Falls: 0 to 15 feet Falls: 15 feet and greater Falls: 15 feet and greater Falls: Height Unknown Fire and Flames Machinery Accidents Motor Vehicle Non-Traffic Accident	7           13           884           Patients           11           3           35           3           1           4           1           70           3           108           2           3           3
No Medical Complaint Not Applicable-Other Unknown Category <b>Total</b> Mechanism of Injury Assault ATV Rider Bicycle Accident Bites Chemical Poisoning Cut/Pierce Explosion Falls: 0 to 15 feet Falls: 15 feet and greater Falls: 15 feet and greater Falls: Height Unknown Fire and Flames Machinery Accidents Motor Vehicle Non-Traffic Accident Motor Vehicle Traffic Accident	7           13           884           Patients           11           3           35           3           1           4           1           70           3           108           2           3           23
No Medical Complaint Not Applicable-Other Unknown Category <b>Total</b> Mechanism of Injury Assault ATV Rider Bicycle Accident Bites Chemical Poisoning Cut/Pierce Explosion Falls: 0 to 15 feet Falls: 15 feet and greater Falls: 15 feet and greater Falls: Height Unknown Fire and Flames Machinery Accidents Motor Vehicle Non-Traffic Accident Motor Vehicle Traffic Accident Motor Vehicle vs Large Animal	7           13           884           Patients           11           3           35           3           1           4           1           70           3           108           2           3           22           3           22           3           23           23           2
No Medical Complaint Not Applicable-Other Unknown Category <b>Total</b> Mechanism of Injury Assault ATV Rider Bicycle Accident Bites Chemical Poisoning Cut/Pierce Explosion Falls: 0 to 15 feet Falls: 15 feet and greater Falls: 15 feet and greater Falls: Height Unknown Fire and Flames Machinery Accidents Motor Vehicle Non-Traffic Accident Motor Vehicle vs Large Animal Motor Vehicle vs Pedestrian	7           13           884           Patients           11           3           35           3           1           4           1           70           3           108           2           3           22           3           22           3           23           22           3           22           3           23           2           2           2           3
No Medical Complaint Not Applicable-Other Unknown Category <b>Total</b> Mechanism of Injury Assault ATV Rider Bicycle Accident Bites Chemical Poisoning Cut/Pierce Explosion Falls: 0 to 15 feet Falls: 15 feet and greater Falls: Height Unknown Fire and Flames Machinery Accidents Motor Vehicle Non-Traffic Accident Motor Vehicle vs Large Animal Motor Vehicle vs Pedestrian Motorcycle Accident	7           13           884           Patients           11           3           35           3           1           4           1           70           3           108           2           3           22           3           23           23           2           2           3           23           2           18
No Medical Complaint Not Applicable-Other Unknown Category <b>Total</b> Mechanism of Injury Assault ATV Rider Bicycle Accident Bites Chemical Poisoning Cut/Pierce Explosion Falls: 0 to 15 feet Falls: 15 feet and greater Falls: Height Unknown Fire and Flames Machinery Accidents Motor Vehicle Non-Traffic Accident Motor Vehicle Traffic Accident Motor Vehicle vs Large Animal Motor Vehicle vs Pedestrian Motorcycle Accident Non-Motorized Vehicle Accident	7         13         884         11         3         35         3         1         4         1         70         3         108         2         3         22         3         23         2         2         3         23         2         18         3
No Medical Complaint Not Applicable-Other Unknown Category <b>Total</b> Mechanism of Injury Assault ATV Rider Bicycle Accident Bites Chemical Poisoning Cut/Pierce Explosion Falls: 0 to 15 feet Falls: 15 feet and greater Falls: 15 feet and greater Falls: Height Unknown Fire and Flames Machinery Accidents Motor Vehicle Non-Traffic Accident Motor Vehicle Traffic Accident Motor Vehicle vs Large Animal Motor Vehicle vs Pedestrian Motorcycle Accident Non-Motorized Vehicle Accident	7         13         884         11         3         35         3         1         4         1         70         3         108         2         3         20         3         21         22         33         23         2         18         3         3         3
No Medical Complaint Not Applicable-Other Unknown Category <b>Total</b> Mechanism of Injury Assault ATV Rider Bicycle Accident Bites Chemical Poisoning Cut/Pierce Explosion Falls: 0 to 15 feet Falls: 15 feet and greater Falls: Height Unknown Fire and Flames Machinery Accidents Motor Vehicle Non-Traffic Accident Motor Vehicle Non-Traffic Accident Motor Vehicle vs Large Animal Motor Vehicle vs Pedestrian Motoroycle Accident Non-Motorized Vehicle Accident Overexertion Stabbing/Cutting Accidental	7           13           884           Patients           11           3           35           3           1           4           1           70           3           108           2           3           20           3           21           3           22           3           23           2           18           3           1
No Medical Complaint Not Applicable-Other Unknown Category <b>Total</b> Mechanism of Injury Assault ATV Rider Bicycle Accident Bites Chemical Poisoning Cut/Pierce Explosion Falls: 0 to 15 feet Falls: 15 feet and greater Falls: Height Unknown Fire and Flames Machinery Accidents Motor Vehicle Non-Traffic Accident Motor Vehicle Non-Traffic Accident Motor Vehicle vs Large Animal Motor Vehicle vs Pedestrian Motorcycle Accident Non-Motorized Vehicle Accident Overexertion Stabbing/Cutting Accidental Struck by Blunt/Thrown Object	7         13         884         11         3         35         3         11         3         35         3         1         4         1         70         3         108         2         3         23         23         2         18         3         1         1         1         1
No Medical Complaint Not Applicable-Other Unknown Category <b>Total</b> Mechanism of Injury Assault ATV Rider Bicycle Accident Bites Chemical Poisoning Cut/Pierce Explosion Falls: 0 to 15 feet Falls: 15 feet and greater Falls: 15 feet and greater Falls: Height Unknown Fire and Flames Machinery Accidents Motor Vehicle Non-Traffic Accident Motor Vehicle Non-Traffic Accident Motor Vehicle vs Large Animal Motor Vehicle vs Pedestrian Motor Vehicle vs Pedestrian Motorocycle Accident Non-Motorized Vehicle Accident Overexertion Stabbing/Cutting Accidental Struck by Blunt/Thrown Object Struck by or Against	7         13           884           Patients           11         3           35         3           1         4           1         70           3         108           2         2           3         23           2         3           2         3           3         108           2         3           3         108           2         3           3         3           18         3           1         1           3         3
No Medical Complaint Not Applicable-Other Unknown Category <b>Total</b> Mechanism of Injury Assault ATV Rider Bicycle Accident Bites Chemical Poisoning Cut/Pierce Explosion Falls: 0 to 15 feet Falls: 15 feet and greater Falls: 15 feet and greater Falls: Height Unknown Fire and Flames Machinery Accidents Motor Vehicle Non-Traffic Accident Motor Vehicle Non-Traffic Accident Motor Vehicle vs Large Animal Motor Vehicle vs Pedestrian Motor Vehicle vs Pedestrian Motoroycle Accident Non-Motorized Vehicle Accident Overexertion Stabbing/Cutting Accidental Struck by Blunt/Thrown Object Struck by or Against Unarmed Fight/Brawl	7         13         884         Patients         11         3         35         3         1         4         1         70         3         108         2         3         23         23         2         3         3         18         3         1         1         3         1         3         1         3         7
No Medical Complaint         Not Applicable-Other         Unknown Category         Total         Mechanism of Injury         Assault         ATV Rider         Bicycle Accident         Bites         Chemical Poisoning         Cut/Pierce         Explosion         Falls: 0 to 15 feet         Falls: 15 feet and greater         Falls: Height Unknown         Fire and Flames         Machinery Accidents         Motor Vehicle Non-Traffic Accident         Motor Vehicle vs Large Animal         Motor Vehicle vs Pedestrian         Motoroycle Accident         Non-Motorized Vehicle Accident         Overexertion         Stabbing/Cutting Accidental         Struck by or Against         Unarmed Fight/Brawl         Water Transport Accident	7         13         884         11         3         35         3         1         4         1         70         3         108         2         3         20         3         21         22         33         23         2         3         3         1         3         1         3         1         3         1         3         7         2          3          3          3          3          1         3          1          3          1          3          3          1          3          3          3          3          1          3          1 </td
No Medical Complaint         Not Applicable-Other         Unknown Category         Total         Mechanism of Injury         Assault         ATV Rider         Bicycle Accident         Bites         Chemical Poisoning         Cut/Pierce         Explosion         Falls: 0 to 15 feet         Falls: 15 feet and greater         Falls: Height Unknown         Fire and Flames         Machinery Accidents         Motor Vehicle Non-Traffic Accident         Motor Vehicle vs Large Animal         Motor Vehicle vs Pedestrian         Motorcycle Accident         Non-Motorized Vehicle Accident         Overexertion         Stabbing/Cutting Accidental         Struck by Blunt/Thrown Object         Struck by or Against         Unarmed Fight/Brawl         Water Transport Accident         Not Applicable	7         13         884         11         3         35         3         1         4         1         70         3         108         2         3         108         2         3         108         2         3         108         2         3         108         2         3         103         3         1         3         7         2         2         18         3         1         3         7         2         2         2         2         2         2         2         2         2         2         2          2          2          2          3          3
No Medical Complaint         Not Applicable-Other         Unknown Category         Total         Mechanism of Injury         Assault         ATV Rider         Bicycle Accident         Bites         Chemical Poisoning         Cut/Pierce         Explosion         Falls: 0 to 15 feet         Falls: 15 feet and greater         Falls: Height Unknown         Fire and Flames         Machinery Accidents         Motor Vehicle Non-Traffic Accident         Motor Vehicle vs Large Animal         Motor Vehicle vs Pedestrian         Motoroycle Accident         Non-Motorized Vehicle Accident         Overexertion         Stabbing/Cutting Accidental         Struck by or Against         Unarmed Fight/Brawl         Water Transport Accident	7         13         884         11         3         35         3         1         4         1         70         3         108         2         3         20         3         21         22         33         23         2         3         3         1         3         1         3         1         3         1         3         7         2          3          3          3          3          1         3          1          3          1          3          3          1          3          3          3          3          1          3          1 </td
	<8

	Area of Response	Responses
Area	Bishop	2
of	Bridgeport	214
Response	Chalfant	1
	Coleville	136
	Crestview	2
	Crowley Lake	2
	June Lake	117
	Lee Vining	81
	Mammoth Lakes	904
	Paradise Camp	5
	Paradise Estates	1
	Reds Meadow	1
	Sonora Junction	1
	Toms Place	1
	Topaz	11
	Unknown Area of Response	0
	Total	1,479

	Receiving Hospital	Patients
leceiving	Carson Tahoe Regional Med. Cent.	12
Hospital	Carson Valley Medical Center	86
	Cedars Sinai Med Ctr-LA	1
	Childrens Hos. LA Mission USC	0
	Childrens Hos LA-LA	0
	Eisenhower Memorial Hospital	0
	El Dorado County P H F	1
	Fresno Heart And Surgical Hospital	0
	Glendale Adventist Hos	0
	Kaiser - Fresno	0
	Kaiser Clnc Anaheim	0
	Kaiser Cinc Hrbr Norma S 2597	0
	Kaiser Clnc Irvine	0
	Kaiser Clnc La Sunset 4733	0
	Kaiser Clnc Mission Bay - SD	0
	Kaiser Clnc Ontario	0
	Kaiser Cinc Sunset MBI-LA	0
	Kaiser Hos San Diego	0
	Kaiser Hos-El Cajon	0
	Kaiser Hosp Irvine	0
	Kaiser Hos-Panorama City	0
	Kaiser Hospital - Roseville	0
	Kaiser Hos-Woodland Hills	0
	Kaiser Sunset - LA	0
	Loma Linda Univ Hos Murr Hmli	0
	Loma Linda Univ Hos Multi Hini	0
	Mammoth Hospital	730
	and the second sec	- in the second s
	Northern Inyo Hospital	6 25
	Renown Regional Medical Center	
	Renown South Meadows Medical Center	1
	Riverside Community Hospital	0
	Ronald Reagan UCLA Med Center	0
	San Joaquin Community Hospital	0
	Santa Monica Health Care	0
	Southern Inyo Hospital	0
	St Johns Hith Care & Hos-Smca	0
	St Mary Regional Medical Center	0
	Summerlin Hospital Medical Center	0
	Uc Davis Medical Center	0
	Ucla 200 Med Plaza-LA	0
	Ucla 300 Med Plaza	0
	West Hills Hospital	0
	Not Applicable	1
	Not Available	0
	Not Known	0
	Other Facility (out Of County)	0
	Other Not Listed	0
	Unknown Receiving Hospital	21
	Total	884

٦

#### All Procedures Performed in Mono County for Non-InterFacility Patients 01/01/2013 - 11/30/2014

Procedure Name		2014	Total
12 Lead ECG-Obtain	34	83	117
12 Lead ECG-Transmitted	1	0	1
Activation-Other Specialty Service/Response Team	2	0	2
Airway - Manual	0	1	1
Airway-Bagged (via BVMask)	4	3	7
Airway-CPAP	0	6	6
Airway-Endotracheal Intubation	6	5	11
Airway-Intubation Confirm Colorimetric ETCO2	0	1	1
Airway-King LT Blind Insertion Airway Device	3	0	3
Airway-Nasopharyngeal	3	3	6
Airway-Nebulizer Treatment	0	3	3
Airway-Oropharyngeal	4	4	8
Airway-Suctioning	4	0	4
Assessment-Adult	0	1	1
Assessment-Pediatric	1	0	1
Backboard-Short	0	1	1
Bleeding/Hemorrhage Control	14	10	24
Blood Glucose Analysis	64	120	184
Blood Pressure	1	6	7
Capnography	1	1	2
Cardiac Monitor	54	127	181
Cardiac Pacing-External	1	0	1
Childbirth	2	0	2
Contact Medical Control	1	0	1
CPR - Citizen (trained)	1	0	1
CPR by Other External Automated Device	0	1	1
CPR-Start Compressions and Ventilations	8	6	14
CPR-Start Compressions only without Ventilation	0	1	1
CPR-Stop	0	1	1
Defibrillation-Manual	4	1	5
Extrication	1	1	2
Fluid Challenge - 0.9% NS	17	25	42
Intraosseous Infusion	2	1	3
Last Seen Normal	3	4	7
ME - Medication Administered	3	1	4
Needle Thoracostomy	0	2	2
Orthostatic Blood Pressure Measurement	1		1
Other	4		10
Patient Cooling (Cold Pack, etc.)	3	-	<u> </u>
Patient Loaded-Helicopter Hot-Load	1		
Patient Off-Loaded	0		
Patient Warming (Hot Pack, etc.)	3		

ICEMA, ePCR database. Compiled 12/4/2014, PW.

#### All Procedures Performed in Mono County for Non-InterFacility Patients 01/01/2013 - 11/30/2014

Procedure Name	2013	2014	Total
Pulse Oximetry	34	21	55
Rescue	0	2	2
Restraints-Physical	2	1	3
Spinal Assessment - Deficits Noted	1	4	5
Spinal Assessment - No Deficits Noted	6	9	15
Spinal Immobilization	45	81	126
Spinal Immobilization - K.E.D.	1	3	4
Spinal Immobilization - Long Back Board	25	38	63
Spinal Immobilization - Rigid Cervical Collar	2	9	11
Splinting	15	40	55
Splinting-Traction	2	2	4
Stroke Scale	1	2	3
Temperature Measurement	4	16	20
Transferred Patient Care	0	4	4
Vagal Maneuver-Carotid Massage	1	1	2
Valsalva Maneuver	0	4	4
Venous Access-Blood Draw	40	52	92
Venous Access-Existing Catheter/IV Monitoring	1	1	2
Venous Access-Extremity	217	418	635
Venous Access-Intraosseous Adult	2	2	4
Venous Access-Saline Lock	2	27	29
Wound Care	17	24	41
Wound Care - Burn Care	0	1	1
Wound Care - Pressure Dressing	1	7	8
Wound Care-Irrigation	0	1	1
Zofran - Post Assessment	10	11	21
Zofran - Pre Assessment	9	11	20
Grand Total	689	1231	1920

#### Alameda County Ambulance Provider Needs \$5 Million from Taxpayers to Continue Services

#### July 2, 2015 By Steven Tavares.

The exclusive provider of ambulance services in Alameda County says it needs a \$5 million infusion of cash to stanch mounting loses since signing the contract five years ago.

Changes in the economics of heath care over the past few years has resulted in far fewer patients using commercially insured providers, which typically pay higher premiums for service, said county staff and a representative for Paramedics Plus, which has provided ambulance services in the county since 2010.

At the time, Paramedics Plus executives estimated nearly a quarter of its users would be paying the higher standard. Therefore, allowing the deal to financially pencil out for the company. Instead, the figure is now about 16 percent, well below the forecast and "causing a significant gap in balanced billing," said a county staff report.

The proposed injection of \$5 million in one-time funds, however, failed Tuesday to gain the required four-fifths majority vote of the Alameda County Board of Supervisors. Tony Schwartz, president of Paramedics Plus, expressed disappointment, but suggested the company and county will continue to seek a solution for propping up the ambulance service.

Despite support from a majority of the board, Supervisor Keith Carson's strong vote in opposition was amplified by the recusal of Supervisor Nate Miley, whose daughter is employed by Paramedics Plus.

Carson questioned Schwartz at length about the company's business model in other states, in addition, to its profitability. Although Carson lauded the ambulance provider for its past performance, he also questioned yet another unbudgeted expenditure for the county, which only last Friday approved \$80 million in cuts to balance its next fiscal year budget. From debt regarding Alameda Health System and unfunded liabilities to \$175 million in obligations to the Coliseum, Carson said the county is making too many disparate financial decisions in a disjointed fashion. "We're not looking at the cumulative debt," said Carson. "What is the impact on the future of this county?"

Controversy over Paramedics Plus acquiring the exclusive contract in 2010 instead of the previous provider centered around allegations the Texas-based company purposely underbid the contract as a pretext for entering the California market. AMR, which previously held the county contract, sued Paramedics Plus for violating the state's predatory pricing laws. But an Alameda County jury later found in favor of Paramedics Plus.

Propping up the ambulance provider may prove cheaper for the county than any other options available, including a takeover of the company's operations or searching for another provider, county staff said Tuesday, both of which would be cost prohibitive to taxpayers.

Schwartz told the board Tuesday afternoon. "If we're not the providers, the cost will be more." He added, the additional \$5 million will not make the company whole, but reduce losses estimated to run as high as \$10 million over the life of the current contract.

Alameda County Supervisor Wilma blamed inaction by legislators in Sacramento for failing to provide solutions for a number of similar financial failures for ambulance providers across the state. Chan said she supports the expenditure, which she noted, does not come from the general fund, but a \$9.3 million EMS trust fund set aside for times like these.

The typically verbose Alameda County Supervisor Scott Haggerty said the alternative to paying \$5 million in aid "will cost us three times as much,". He predicts the southern and eastern portions of the county, which Haggerty, in part, represents, will be hit hardest by any disruption in ambulance services. If not, he later warned, "You might as well throw grandma in the trunk and drive to the hospital."

### Santa Clara County: \$7 million in relief sought for financially troubled ambulance provider Rural/Metro

SAN JOSE -- Santa Clara County officials are poised Tuesday to approve millions of dollars in additional relief for troubled ambulance company Rural/Metro, but they also appear determined to seek new bids when the company's emergency response contract expires next year. Under the county's proposal, the Board of Supervisors will cut franchise fees that the ambulance service pays the county, as well as fines paid by the company when ambulances don't meet response-time goals, while raising the rates it can charge patients and their insurers, saving Rural/Metro \$7 million over the next year.

The proposed contract amendments would be the second time the county has taken a significant step to help Rural/Metro, which took over ambulance service from longtime provider American Medical Response in 2011 after the county approved its low bid in 2010. After getting the job, Rural/Metro initially struggled to meet response times, and reorganized under bankruptcy protection. In late 2013, the county agreed to use \$2.6 million that Rural/Metro had paid in franchise fees and penalties to help pay Rural/Metro's bills while the company reorganized.

San Jose Mayor Sam Liccardo said it is unfortunate that residents are being asked to "subsidize a beleaguered EMT service provider."

"I hope that my colleagues at the county will choose to hit the 'reset' button," he said, "and work with all of the local fire departments to take a fresh look at the provision of emergency medical services, rather than persisting with an ambulance contract that has provided a Groundhog Day of bad news for our residents."

County Executive Jeff Smith, who recommends that the board seek new ambulance service bids when Rural/Metro's contract expires, acknowledged the ambulance deal hasn't worked out as he'd hoped.

"If I knew then what I know now," Smith said, "I would have thrown both bids away and started over."

Smith said the adjustment he's seeking on Tuesday is due to a contract "that is extremely difficult to comply with and be financially stable," and estimated that the company is losing \$8 million to \$10 million a year in Santa Clara County.

He said that allowing an additional 5 percent rate increase on top of the 5 percent already promised to the company still keeps Rural/Metro well below competitors and the Bay Area

average. Smith added that the fines the county currently levies on Rural/Metro for slow responses aren't fair.

"Even if the company met all requirements and made response times 90 percent of the time, it still gets \$3 million in fines and fees because it's calculated based on every single response," Smith said. "When each individual time has a large penalty, in a large region you can meet expected response times but still get fined a significant amount. That was something that was not intended."

Under Smith's proposal, if the company makes its deadlines 92 percent of the time for calls in a particular zone, all fines for that area will be waived. Rural/Metro spokesman Michael Simonsen said that with the modifications, the company will be financially viable through the end of the contract in the summer of 2016.

A decision on whether to put a new contract out to bid will come before the board in the next few months.

Supervisor Cindy Chavez, who was not on the board when Rural/Metro was selected, said a new bidding process is the way to go to "make sure we're getting the highest quality service for the best price."

AMR also bid on the previous contract, with service that would have used San Jose fire units, but it was considerably higher priced than Rural/Metro.

Yvonne Ryzak, a lobbyist for AMR, said Rural/Metro "came in and convinced the county they could do it cheaper and faster than we could even though we were very clear that wasn't possible."

While acknowledging the Rural/Metro deal didn't pan out as expected, Smith maintained that the AMR proposal was unacceptably expensive and relied on a San Jose Fire Department that also has struggled to meet contractual emergency response time targets.

And despite Smith's misgivings, Supervisor Mike Wasserman, who joined Dave Cortese and former Supervisor George Shirakawa Jr. in approving Rural/Metro five years ago, insisted that on balance it's been a good deal for patients.

"I haven't heard any Santa Clara County residents complaining," he said. "They have benefitted greatly over the past four years, and at the end of the day, that's who we serve." Contraction of the second

OFFICE OF THE CLERK OF THE BOARD OF SUPERVISORS

EMS AD HOC AGENDA REQUEST

Print

MEETING DATE	July 2, 2015	DEPARTMENT
ADDITIONAL DEPARTMENTS		
TIME REQUIRED		PERSONS APPEARING
SUBJECT	Billing Review and Performance	BEFORE THE BOARD

#### AGENDA DESCRIPTION:

(A brief general description of what the Board will hear, discuss, consider, or act upon)

Billing review and performance. Any additional information or attachments will be distributed at the meeting.

#### **RECOMMENDED ACTION:**

None.

#### FISCAL IMPACT:

#### CONTACT NAME: Helen Nunn

PHONE/EMAIL: x5534 / hnunn@mono.ca.gov

SUBMIT THE ORIGINAL DOCUMENT WITH ATTACHMENTS TO THE OFFICE OF THE COUNTY ADMINISTRATOR PRIOR TO 5:00 P.M. ON THE FRIDAY 32 DAYS PRECEDING THE BOARD MEETING **SEND COPIES TO:** 

#### MINUTE ORDER REQUESTED:

🔲 YES 🗹 NO

#### ATTACHMENTS:

#### Click to download

No Attachments Available

History		
Time	Who	Approval
6/26/2015 10:14 AM	County Administrative Office	Yes
6/26/2015 3:42 PM	County Counsel	Yes
6/26/2015 10:50 AM	Finance	Yes

## July 2, 2015 Regular Meeting Ad Hoc EMS Committee Item #2c

**Penny Galvin EMS Collections** 

# **Mono County EMS Collections**

Annual feec		76 987 JE	C7.100101	61 N36 EN	00,000,10	EO 76 / 00	20,401,85		66,100.73		57 659 90		
		v	)-	v	<b>}</b>	υ	ጉ	٠,	^		v	<b>)</b> -	
Total Collections		1.193.957.17		951.388 45		930 482 67	10.101.000	1 036 710 00	98.8C/,0CU,1		1.153.199.82		
	•	ഗ		Ś	•	Ś	ጉ	÷	ጉ	۲	ഗ	-	
Mono		41,330.83		53,583.49		47.769.63		85 906 73	C2.000/00		1,153,199.82		
	ł	ሉ	4	᠕	4	S		v	}-	ł	ሱ		
Wittman		45.020,2С1,4		891,804.96		882,/13.04		950.857.63					
	÷	ጉ	÷	ጉ	÷	ሱ	4	S		v	<b>}</b>		
	2010/2011		2011/2012		c10C/C10C	CT07/7107		4102/C104		2014/2015			

Wittman received 6.5% of their net collections. Mono County received 5% of their net collections

## 2014/2015 Medi-CAL & Managed Care plans

Total W/O	46 585 17	74,210.49
Pending Claims	26.615.10 \$	47,226.97 \$
Total received	3,861.73 \$	8,910.54 \$
Total Billed	5 77,072.00 \$	; 130,348.00 \$
	36 total calls 🛛 🗧	59 Total calls
3	Medi-CAL	*Managed Plans

\*Managed care plans consist of Blue Cross, CalOptima, Healthnet & California Health and Wellness.

8

70

#### **Aging Summary**

AGING SUMMARY TODAY

Report As Of July 02, 2015

Total Page : 1 of 1 Page : 1 of 1 Date : 07/02/2015 Time : 10:19:48 History ID : 1602315

#### Grouped By Schedule on Call - Code Description

<u>ID</u>	Description	<u>Calls</u>	Current	<u>31 to 60</u>	<u>61 to 90</u>	<u>91 to 120</u>	<u>121 to 150</u>	<u>151 to 180</u>	<u>Over 180</u>	Total
30HOLD	30 DAY HOLD FOR RI	15	214.05	0.00	0,00	0.00	567,16	3259.00	17433.66	21473.87
AUTOPAY	AUTOMATIC PAYMEN	7	5579.84	0_00	0.00	0.00	0.00	0.00	0.00	5579.84
BAD	BAD ADDRESS	76	0.00	0.00	0.00	0.00	0.00	0.00	109421.64	109421.64
BRKY	Bankruptcy Pending	7	0.00	0.00	0.00	0.00	0.00	0.00	12400.00	12400.00
COLLPEND	COLLECTION PENDI	8	0.00	0.00	0.00	0.00	0.00	0.00	12652.00	12652.00
CORTEXEDI	CORTEXEDI COMME	128	123.98	508.54	48067.24	52016.97	22941,16	30789.00	84185.65	238632.54
court	Court judgement	45	0.00	0.00	0.00	0.00	802.00	0.00	62894.06	63696.06
CRED	Credit Balance Calls	1	0.00	0.00	-1249.74	0.00	0.00	0.00	0.00	-1249.74
INSU	Insurance - Primary	67	0.00	0.00	6261.00	17666.45	13164.43	17955.00	68147_19	123194.07
SINS	Insurance - Secondary	5	297 87	0.00	0.00	1391.70	0.00	0.00	111.41	1800.98
MADDY	MADDY	4	0.00	0.00	0.00	0.00	0.00	0.00	6619.00	6619,00
MCOP	Medi-Cal - Paper Clain	51	6475.66	593.50	146.60	564.05	0.00	0.00	12664.61	20444.42
CARE	MEDICARE 5010	7	2266.83	564.48	0.00	604.08	638.09	0.00	2347.00	6420.48
CROSS	MEDICARE CROSSEI	38	1857.48	537.95	1906.79	1260.09	313.95	172.41	649.13	6697.80
JAIL	MONO COUNTY JAIL	13	0.00	0.00	0.00	0.00	0.00	0.00	27642.05	27642.05
NEEDS	NEEDS INSURANCE	24	1658.00	6274.00	8476.00	0.00	0.00	6446.00	11014.49	33868.49
PRIV	Private Pay Accounts	463	11799.35	6140.54	31932.05	31276.94	30237.77	32767.70	374484.23	518638.58
COLLECTIONS	SENT TO COLLECTIC	187	0.00	0.00	0.00	0.00	0.00	0.00	199834.49	199834.49
SCA	SMALL CLAIMS ACTIC	30	0.00	0_00	55.04	0.00	0.00	0.00	50033.97	50089.01
SCLM	SMALL CLAIMS COUI	1	0,00	0.00	0.00	0.00	0.00	0.00	1855.00	1855.00
TIME	Time Pay Account	33	19008.79	7345.81	2216.08	0.00	0.00	0.00	1535.00	30105.68
victim	Victim's Comp Case	2	0.00	0.00	0.00	0.00	0.00	0.00	1219.00	1219.00
WRTOFF	WRITE OFF PENDINC	152	0.00	129.49	50.00	0.00	0.00	0.00	141410.28	141589.77
Totals		1364	49281.85	22094.31	97861.06	104780.28	68664.56	91389.11	1198553.86	1632625.03

OFFICE OF THE CLERK OF THE BOARD OF SUPERVISORS

EMS AD HOC AGENDA REQUEST

Print

MEETING DATE	July 2, 2015	DEPARTMENT
ADDITIONAL DEPARTMENTS		
TIME REQUIRED		PERSONS
SUBJECT	Medi Cal Billing Information	APPEARING BEFORE THE BOARD

#### AGENDA DESCRIPTION:

(A brief general description of what the Board will hear, discuss, consider, or act upon)

Medi Cal billing information. Any additional information or attachments will be distributed at the meeting.

#### **RECOMMENDED ACTION:**

None.

#### FISCAL IMPACT:

#### CONTACT NAME: Helen Nunn

PHONE/EMAIL: x5534 / hnunn@mono.ca.gov

SUBMIT THE ORIGINAL DOCUMENT WITH ATTACHMENTS TO THE OFFICE OF THE COUNTY ADMINISTRATOR **PRIOR TO 5:00 P.M. ON THE FRIDAY** 32 DAYS PRECEDING THE BOARD MEETING **SEND COPIES TO:** 

#### MINUTE ORDER REQUESTED:

🔲 YES 🗹 NO

#### ATTACHMENTS:

#### Click to download

No Attachments Available

History		
Time	Who	Approval
6/26/2015 10:15 AM	County Administrative Office	Yes
6/26/2015 3:42 PM	County Counsel	Yes
6/26/2015 10:51 AM	Finance	Yes



OFFICE OF THE CLERK OF THE BOARD OF SUPERVISORS

EMS AD HOC AGENDA REQUEST

Print

MEETING DATE	July 2, 2015	DEPARTMENT	
ADDITIONAL DEPARTMENTS			
TIME REQUIRED	20 minutes	PERSONS	Ray Ramirez
SUBJECT	Ground Emergency Medical Transport (GEMT)	APPEARING BEFORE THE BOARD	

#### AGENDA DESCRIPTION:

(A brief general description of what the Board will hear, discuss, consider, or act upon)

Presentation on Ground Emergency Medical Transport (GEMT) supplemental reimbursement overview. Ray Ramirez is the Ontario Fire Department Deputy Chief of EMS and Technical Services. Any additional information or attachments will be distributed at the meeting.

#### **RECOMMENDED ACTION:**

None.

#### **FISCAL IMPACT:**

CONTACT NAME: Helen Nunn

PHONE/EMAIL: x5534 / hnunn@mono.ca.gov

SUBMIT THE ORIGINAL DOCUMENT WITH ATTACHMENTS TO THE OFFICE OF THE COUNTY ADMINISTRATOR **PRIOR TO 5:00 P.M. ON THE FRIDAY** 32 DAYS PRECEDING THE BOARD MEETING **SEND COPIES TO:** 

MINUTE ORDER REQUESTED:

🔲 YES 🗹 NO

#### ATTACHMENTS:

#### Click to download

No Attachments Available

History

Time

6/26/2015 10:15 AM	County Administrative Office	Yes
6/26/2015 3:42 PM	County Counsel	Yes
6/26/2015 10:51 AM	Finance	Yes

Contraction of the second

OFFICE OF THE CLERK OF THE BOARD OF SUPERVISORS

EMS AD HOC AGENDA REQUEST

Print

MEETING DATEJuly 2, 2015DEPARTMENTADDITIONAL<br/>DEPARTMENTSFRSONS<br/>APPEARING<br/>BEFORE THE<br/>BOARDPERSONS<br/>APPEARING<br/>BEFORE THE<br/>BOARD

#### AGENDA DESCRIPTION:

(A brief general description of what the Board will hear, discuss, consider, or act upon)

A review of the proposed EMS budget for 2015/2016. Any additional information or attachments will be distributed at the meeting.

#### **RECOMMENDED ACTION:**

None.

#### FISCAL IMPACT:

#### CONTACT NAME: Helen Nunn

PHONE/EMAIL: x5534 / hnunn@mono.ca.gov

SUBMIT THE ORIGINAL DOCUMENT WITH ATTACHMENTS TO THE OFFICE OF THE COUNTY ADMINISTRATOR **PRIOR TO 5:00 P.M. ON THE FRIDAY** 32 DAYS PRECEDING THE BOARD MEETING **SEND COPIES TO:** 

#### MINUTE ORDER REQUESTED:

🔲 YES 🗹 NO

#### ATTACHMENTS:

#### Click to download

No Attachments Available

History		
Time	Who	Approval
6/26/2015 10:16 AM	County Administrative Office	Yes
6/26/2015 3:42 PM	County Counsel	Yes
6/26/2015 10:50 AM	Finance	Yes

## July 2, 2015 Regular Meeting Ad Hoc EMS Committee Item #2f

## Leslie Chapman EMS Proposed Budget

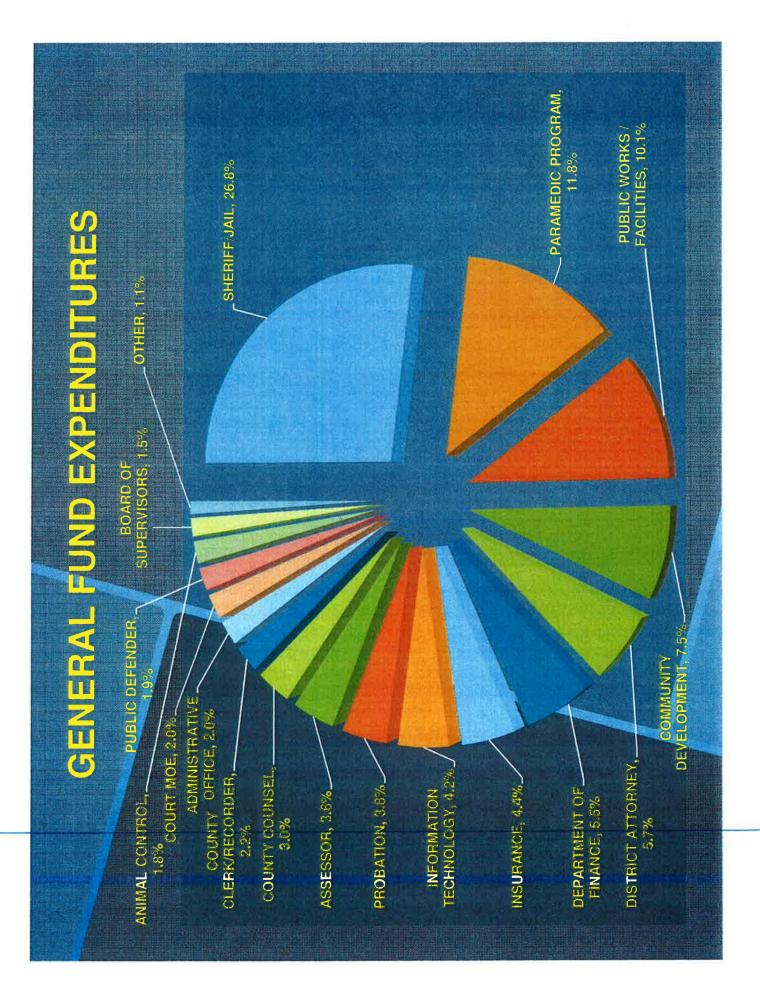
COUNTY OF MONO Department Requested 2015 2016 Budget

> FUND 100: GENERAL FUND DEPT 855: PARAMEDIC PROGRAM

DEF 1 000. FANAVIEDIC FNOUNAM	M			2014-15 Current Year Budget	2014-15 Curr Year 2014-15 Remaining To Date Actual as of Current Budget as of	2014-15 Remaining Current Budget as of	Department
Account Number	Account Name	2012-13 Actual	2013-14 Actual	Revised	6/23	6/23	Requested
Revenues							
100-42855-10100- TRANSIENT O	00-42855-10100- TRANSIENT OCCUPANCY TAX- 08550000 DAD AMEDICS	402,520	424,820	400,000.00	336,904	-63,096	400,000
100-42855-15310- ST: PUI	100-42855-15310- ST: PUB SAFETY-PROP 172 SALES	0	351.275	336,250.00	241,666	-94,584	300,000
100-42855-15340- ST: MA	100-42855-15340- ST: MADDY FUND REVENUE - PARAM	9,887	10,237	15,000.00		-15,000	15,000
100-42855-15445- ST: RE,	100-42855-15445- ST: REALIGNMENT-AMBULANCE	0	0	0	0	0	0
100-42855-16350- AMBULANCE FEES	LANCE FEES	768,873	1,001,232	1,000,000.00	953,847	-46,153	1,000,000
100-42855-16360- PROFE	100-42855-16360- PROFESSIONAL FEES (PARAMEDICS)	0	0	0	0	0	0
100-42855-17010- MISCELLANEOUS REVENUE	ILLANEOUS REVENUE	0	632	0	24,268	-24,268	0
100-42855-17250- JUDGN	100-42855-17250- JUDGMENTS, DAMAGES, & SETTLEMENTS	0	0	0	1,153	-1,153	0
0000000 000000000000000000000000000000	000-4285-18100-OPERATING TRANSFERS IN (PARAMEDICS)	0	0	0	0	0	0
Total Revenues	10	1,181,280	1,788,196	1,751,250.00	1,557,838	-244,254	1,715,000
Evnend itures							
100-42855-21100- SALARY AND WAGES	ty and wages	1,727,602	1,748,588	1,792,318	1,603,738	188,580	1,717,805
100-42855-21120- OVERTIME	rime	395,264	404,186	236,000		34,621	133,000
100-42855-21410- HOLIDAY PAY	АҮ РАҮ	145,402	121,690	119,906	112,381	7,525	122,664
100-42855-22100- EMPLOYEE BENEFITS	OYEE BENEFITS	1,205,889	1,240,619	1,199,021	1,122,541	76,480	1,309,814
100-42855-30120- UNIFORM ALLOWANCE	RM ALLOWANCE	21,537	19,664	18,000	16,472	1,528	18,000
100-42855-30122- UNIFORM/SAFETY GEAR	RM/SAFETY GEAR	0	2,402	0	0	0	21,000
100-42855-30280- TELEP	100-42855-30280- TELEPHONE/COMMUNICATIONS	17,112	20,092	24,400	21,554	2,846	24,400
100-42855-30350- HOUSEHOLD EXPENSES	EHOLD EXPENSES	6,531	5,520	5,000	3,115	1,885	5,000
100-42855-30500- WORK	100-42855-30500- WORKERS' COMP INS EXPENSE	0	19,459	26,438			23,700
100-42855-30510- LIABIL	100-42855-30510- LIABILITY INSURANCE EXPENSE	1,910	15,150	17,703	17,703	0	15,586
100-42855-31200- EQUIP	100-42855-31200- EQUIP MAINTENANCE & REPAIR	17,251	13,650	7,500	9,944	-2,444	10,000
100-42855-31400- BUILD	100-42855-31400- BUILDING/LAND MAINT & REPAIR	21	236	2,000	93	1,907	500
100-42855-31530- MEDIC	100-42855-31530- MEDICAL/DENTAL & LAB SUPPLIES	39,375	41,205	38,000	37,449	551	40,000
100-42855-31700- MEMBERSHIP FEES	ERSHIP FEES	0	720	1,300	0	1,300	1,300
100-42855-32000- OFFICE EXPENSE	E EXPENSE	10,678	7,052	8,000	8,179	-179	8,500
100-42855-32005- BANKING EXPENSES	ING EXPENSES	0	0	0	1,446	-1,446	0
100-42855-32450- CONTRACT SERVICES	RACT SERVICES	8,393	7,600	5,000	5,100	-100	10,000
100-42855-32500- PROFE	100-42855-32500- PROFESSIONAL & SPECIALIZED SER	60,580	62,306	0	760	-760	1,500

4ª

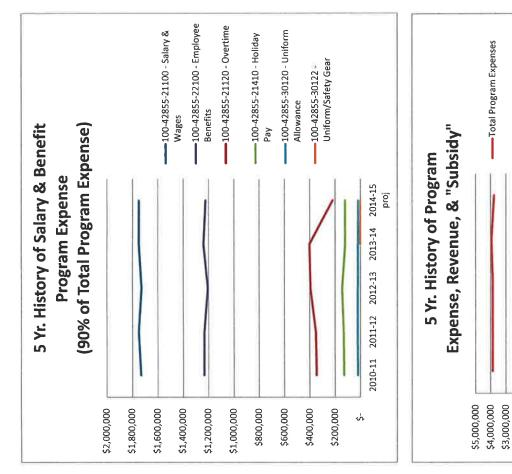
100-42855-32800- PUBLICATIONS & LEGAL NOTICES	0	0	0	0	0	0
100-42855-32860- RENTS & LEASES - OTHER	0	0	0	0	0	4,000
100-42855-32950- RENTS & LEASES - REAL PROPERTY	6,901	3,930	4,000	0	4,000	0
100-42855-32960- A-87 INDIRECT COSTS	255,776	0	0	0	0	0
100-42855-33010- SMALL TOOLS & INSTRUMENTS	0	270	0	0	0	0
100-42855-33100- EDUCATION & TRAINING	5,078	6,549	7,500	10,497	-2,997	22,000
100-42855-33120- SPECIAL DEPARTMENT EXPENSE	0	0	0	81	-81	0
100-42855-33350- TRAVEL & TRAINING EXPENSE	6,515	5,971	7,000	2,621	4,379	0
100-42855-33351- VEHICLE FUEL COSTS	34,693	40,427	40,000	31,774	8,226	40,000
100-42855-33360- MOTOR POOL EXPENSE	128,408	141,300	180,000	148,193	31,807	226,900
100-42855-33600- UTILITIES	26,195	24,611	26,000	21,559	4,441	25,000
100-42855-47010- CONTRIBUTIONS TO OTHER GOVERNM	20,254	0	0	0	0	0
100-42855-47020- CONTRIBUTIONS TO NON-PROFIT OR	150,000	0	0	0	0	0
100-42855-53010- CAPITAL EQUIPMENT: VEHICLES	0	0	0	0	0	0
100-42855-53030- CAPITAL EQUIPMENT, \$5,000+	0	6,040	76,000	75,450	550	0
100-42855-60100- OPERATING TRANSFERS OUT	0	0	0	0	0	0
100-42855-70500- CREDIT CARD CLEARING ACCOUNT	0	0	0	1,398	-1,398	0
100-42855-72960- A-87 INDIRECT COSTS	0	0	0	0	0	0
Total Expenditures	4,291,365	3,959,237	3,841,086	3,479,866	361,220	3,780,669
Totals	-3,110,085	-2,171,041	-2,089,836	-1,922,028	-605,474	-2,065,669
Total for DEPT 855: PARAMEDIC PROGRAM	-3,110,085	-2,171,041	-2,089,836	-1,922,028	-605,474	-2,065,669



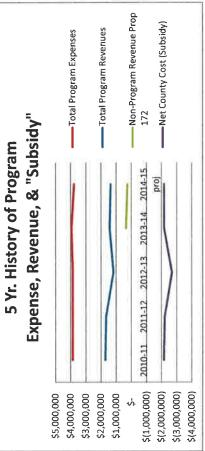
## July 2, 2015 Regular Meeting Ad Hoc EMS Committee Item #2f

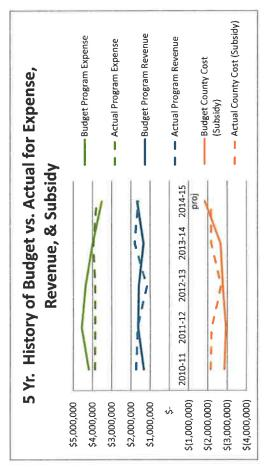
## Leslie Chapman EMS 5-year Budget History

Program Revenues	203	2010-11	2011-12		2012-13	20	2013-14	14-15	14-15 to 6/3/15	2014	2014-15 proj 5	5yr avg	% of Ave. Rev/Exp.
100-42855- 10100 TOT Paramedics	Ś	(1)	ŝ		40		424,820	ş	334,396	ş	364,796	\$ 398,229	27%
100-42855 - 15340 ST: Maddy Fund Reserve	ŝ		ŝ				10,237	ş	*2	Ŷ	80	\$ 12,825	1%
100-42855 -16350 - Ambulance Fees	s.	1,308,758	s	1,232,253 \$	768,873	\$	1,001,864	Ş	912,089	\$	995,006	\$ 1,061,351	72%
Total Program Revenues	ŝ	1,721,488	Ŷ	1,662,536 \$	1,181,280	Ş	1,436,921	ŝ	1,246,485	\$ 1,	,359,802	\$ 1,472,405	100%
										Ş		10	
Program Expenses										Ŷ	ж	1	
100-42855-21100 - Salary & Wages	ŝ	1,733,545	ŝ	1,750,428 \$	1,727,602	ŝ	1,748,588	ş	1,603,738	\$ 1	1,749,532	\$ 1,741,939	45%
100-42855-21120 - Overtime	ŝ	346,142	ŝ			\$ 1	404,186	Ş	201,379	ş	219,686	\$ 343,677	%6
100-42855-21410 - Holiday Pay	ŝ	128,607	ş		145,402	\$	121,690	ŝ	112,381	Ş	122,597	\$ 130,143	3%
100-42855-22100 - Employee Benefits	Ŷ	1,235,151	Ş	1,233,372 \$	1,205,889	Ş	1,240,619	Ş	1,122,541	\$ 1	,224,590	\$ 1,227,924	32%
100-42855-30120 - Uniform Allowance	Ŷ	18,613	Ŷ	22,623 \$	21,537	Ş	19,664	Ş	16,472	ŝ	17,969	\$ 20,081	1%
100-42855-30122 - Uniform/Safety Gear	Ş	10,014				Ŷ	2,402			ş		\$ 2,483	%0
Total Salaries and Benefits	Ŷ	3,472,072	Ŷ	3,491,949 \$	3,495,694	\$	3,537,149	ŝ	3,056,511	\$ S	3,334,376	3,466,248	%06
	-									ŝ	41	0	
100-42855-30280 - I elephone/Communications	ა •	16,728	۰. N	16,879 \$	-	∽ ·	20,092	ŝ	21,402	ŝ	23,348	18,832	%0
100-42855-30350 - Household Expenses	ŝ	3,319	ŝ	5,509 \$	6,531	ŝ	5,520	ŝ	3,064	ŝ	3,343	4,844	%0
100-42855-30500 - Workers Comp Ins Expense						\$	19,459	ŝ	26,439	Ş	28,843	9,660	%0
100-42855-30510 - Liability insurance Expense	ŝ	3,137	ŝ			ŝ	15,150	ŝ	17,703	ŝ	19,312	\$ 8,529	%0
100-42855-31200 - Equip Mtc & Repair	ŝ	11,273	ŝ		17,251	ŝ	13,650	Ŷ	9,944	Ş	10,848	\$ 13,921	%0
100-42855-31400 - Building/Land Mtc & Repair	ŝ	697	ŝ		21	ŝ	236	ŝ	93	Ş	101	382	%0
100-42855-31530 - Medical/Dental & Lab Supplies	Ŷ	36,514	Ş	36,255 \$	39,375	ŝ	41,205	Ŷ	37,449	Ş	40,853	\$ 38,840	1%
100-42855-31700 - Membership Fees						Ŷ	720			Ş	a,	\$ 144	%0
100-42855-32000 - Office Expense	Ŷ	8,644	ŝ	8,255 \$	10,678	\$	7,052	ş	9,927	ş	8,911	\$ 8,708	%0
100-42855-32450 - Contract Services	ŝ	4,000	Ş	3,400 \$	8,393	\$	7,600	Ş	5,100	Ş	5,564	\$ 5,791	%0
100-42855-32500 - Professional & Specialized Ser	ŝ	75,874	Ş	58,801 \$	60,580	ş	62,306	ş	760	Ŷ	829	\$ 51,678	1%
100-42855-32950 - Rents & Leases - Real Prop	Ŷ	10,770	Ş	10,486 \$	6,901	ŝ	3,930			ŝ	240	\$ 6,417	%0
100-42855-33100 - Education & Training	∿	15,479	Ş	9,561 \$	5,078	\$	6,819	ş	10,423	ŝ	11,371	\$ 9,662	%0
100-42855-33350 - Travel & Training Expense	∿	435	Ş		6,515	\$	5,971	ş	2,571	ŝ	2,805	\$ 4,109	%0
100-42855-33351 - Vehicle Fuel Cost	ŝ	35,043	Ŷ	34,785 \$	34,693	\$	40,427	ŝ	29,633	ş	32,327	\$ 35,455	1%
100-42855-33360 - Motor Pool Expense	ŝ	137,489	ş	141,690 \$	128,408	ŝ	141,300	ŝ	142,833	ŝ	155,818	\$ 140,941	4%
100-42855-33600 - Utilities	ŝ	22,377	ŝ	26,001 \$	26,195	\$	24,611	ŝ	21,559	Ş	23,519	\$ 24,541	1%
100-42855-53030 - Capital Equip	Ŷ	10,825				ŝ	6,040	ŝ	75,450	ŝ	82,309	5 19,835	1%
Total Services & Supplies	Ŷ	392,604	Ŷ	377,018 \$	369,641	\$	422,088	ŝ	414,350	• •	450,100	\$ 402,290	10%
Total Program Expenses	ŝ	3,864,676	ŝ	3,868,967 \$	3,865,335	\$	3,959,237	\$	3,470,861	ده م	3,784,475	5 3,868,538	100%
Net Program Income (Expense)	ς.	(2,143,188)	\$	(2,206,431) \$	(2,684,055)	\$	(2,522,316)	s.	(2,224,376)	\$ (2	(2,424,674)	\$ (2,396,133)	
										ş	,	,	
Non-Program Revenue Prop 172						Ŷ	351,275	ŝ	241,666	v v	263,636	5 122,982	
Net County Cost (Subsidy)	ι. Ν	(2,143,188)	\$	(2,206,431) \$	(2,684,055)	\$ ()	(2,171,041)	\$	(1,982,710)	\$ (2	(2,161,038)	\$ (2,273,151)	
Recommended Budget													
Budget Program Revenue	ŝ	1,331,666	<b>نہ</b> ن	1,636,000 \$	1,592,000	\$	1,342,000			\$ 1 1	1,678,250		
Actual Program Evenue	Λ ι	1,/21,488 1,100,557	<b>Λ</b> ι	1,662,536 4,559,536	1,181,280		1,/88,19b			ר י ר י	1,623,437 3 510 412		
budget Program Expense	Λ U	4,190,667 2 864 676	<b>Λ</b> ι	4, 508,284 5, 50,057 5, 50,057	4,365,912	<u>^</u>	3,994,641			mir vy t	3,518,412 5 764 475		
Actual Flogram Expense Budgat County Cost (Cubsidue)	n u	3,804,676		3,808,90/ 3 2 100 100 10	3,805,535,5 (C10, CTT, C)		3,959,237 7 557 541				3,/84,4/5		
Actual County Cost (Subsidy)	γv	(100,000,2)	~ ~ ~ ~	\$ (1507,205,2) \$ (17006,431)		n v	(171 041)			1 C V V	(1,040,102) (7 161 038)		
	F		•			} -					1000/101		



.





## July 2, 2015 Regular Meeting Ad Hoc EMS Committee Item #2f

## **Stacey Simon** Gov't Revenue Mechanisms

Applicable Restrictions and Procedures	
Mechanisms:	
Local Government Revenue Raising N	

	Prepared for EMS Ac	Prepared for EMS Ad Hoc Advisory Committee 6/4/2015	
Type of Levy	Definition	Procedures/Requirements	Governing Law
Special tax	A tax levied for a specific purpose, usually placed into a separate fund. Must be spent on purpose for which enacted.	2/3 voter approval required. All local taxes are either special or general taxes (i.e., no other types of taxes may be created or imposed).	Cal. Const. Art. XiilA and XiilC (Propositions 13 and 218)
General tax	A tax levied without any specific restriction on use and placed into the general fund.	Majority voter approval required; elections must be consolidated with regularly-scheduled general election. All local taxes are either special or general taxes (i.e., no other types may be created or imposed). Special districts may not impose general taxes.	Gov't Code §§ 53720- 53730 and Cal. Const. Art. XIIIC (Propositions 62 and 218)
Ad-valorem property tax	A general tax levied on property based on its assessed value.	Limited to 1% of assessed value. Annual increases limited to 2% (regardless of actual increase in value). Local governments have no power to impose or increase.	Cal. Const. Art. XIIIA (Proposition 13)

(m) 2 C

Assessment	A charge imposed on real property for a local	Parcels to receive benefit are identified, total costs	Cal. Const. Art. XIIID
(also called benefit assessment or	public improvement of direct (and special) benefit to that property.	and benefits calculated in a detailed engineer's report. Any "general" benefit received must be separated out	(Proposition 218)
special assessment)*	May not be used to pay for general benefits	each parcel may only be charged for the "special" handft it receives general enhancement of property	
(	contented officed property of officie public ac- large.	values not considered a special benefit). Notice, ballot,	
		and public hearing held. Assessment may not be imposed if majority protest of property owners, with	
		votes weighted according to proportional financial obligation of property owners.	
Property-	A fee or charge imposed upon a parcel or	Each property owner notified by mail of the amount of	Cal. Const. Art. XIIID
related fee or	person as an incident of property ownership.	the fee, how calculated, the reason for it, and the	(Proposition 218)
charge*	(E.g., storm water management fees, water or	date, time and location of a public hearing on its	
	sewer fees.)	imposition. If there is a majority protest by owners –	No.
		or by 2/3 of electors residing in affected area – then	And the second
		the fee may not be imposed.	
	A and the second second second second second	Must meet five requirements: (1) fee revenues may	August - August
		not exceed cost to provide service; (2) fee may only be	
		used for purpose it was imposed; (3) amount of fee	
	imer ( minutes	shall not exceed proportional cost of the service	
	nothing the second seco	attributable to each parcel; (4) no fee for potential or	
		future use; (5) can't be imposed for general	C. L. Davis and L. L.
		governmental services, including police, fire,	
	North Street Str	ambulance, where service is available to the public at	
		large in same manner as it is to property owners.	

USET LEE*A charge imposed for a specific government service or product. (Ambulance fees for service fall into this category.)Regulatoryservice or product. (Ambulance fees for service fall into this category.)RegulatoryA charge imposed for reasonable regulatory costs associated with issuing licenses and permits, performing investigations, inspections, and audits, and for associated administrative enforcement and adjudication.Fee for use of governmentA charge imposed for entrance to, or use, purchase, rental, or lease of local government propertyFine or penaltyA fine, penalty, or other monetary charge imposed as a result of a violation of law.DevelopmentA monetary exaction other than a tax or special applicability or imposed on a specific project on a gency to the applicant in connection with approval of a development project for the approval of a development project for the approval of a development project on a purpose of defraying all or a portion of the cost		The convice or product must be provided directly to	Int Art Art XIII
ilatory for use of erty or penalty elopment		the person paying the fee, and not provided to those not charged. May not exceed the reasonable costs of providing the service or product.	can construct the construction (added by Proposition 26)
f f	,sr	Must be adopted by resolution of the governing body. Cannot exceed reasonable cost of providing the service or regulation.	Cal. Const. Art. XIIIC (added by Proposition 26)
enalty nent	nent	Approved by governing body or its designee.	Cal. Const. Art. XIIIC (added by Proposition 26)
elopment		Must be adopted by resolution of the governing body.	
of public facilities related to the development project.	special road l th th te te te ment ment	Amount of fee must be reasonably related to the cost of the impacts of the development giving rise to the fee (rough proportionality) and the fee must relate to the impact created by the development activity (nexus).	Gov't Code §§ 66000- 66025 (The Mitigation Fee Act)

which must be approved by 2/3 vote.

OFFICE OF THE CLERK OF THE BOARD OF SUPERVISORS

EMS AD HOC AGENDA REQUEST

Print

#### AGENDA DESCRIPTION:

(A brief general description of what the Board will hear, discuss, consider, or act upon)

Establish the true cost of the current program and future sustainability. Any additional information or attachments will be distributed at the meeting.

#### **RECOMMENDED ACTION:**

None.

#### FISCAL IMPACT:

#### CONTACT NAME: Helen Nunn

PHONE/EMAIL: x5534 / hnunn@mono.ca.gov

SUBMIT THE ORIGINAL DOCUMENT WITH ATTACHMENTS TO THE OFFICE OF THE COUNTY ADMINISTRATOR **PRIOR TO 5:00 P.M. ON THE FRIDAY** 32 DAYS PRECEDING THE BOARD MEETING **SEND COPIES TO:** 

#### MINUTE ORDER REQUESTED:

🔲 YES 🗹 NO

#### ATTACHMENTS:

#### Click to download

No Attachments Available

History			
Time	Who	Approval	
6/26/2015 10:15 AM	County Administrative Office	Yes	
6/26/2015 3:42 PM	County Counsel	Yes	
6/26/2015 10:49 AM	Finance	Yes	